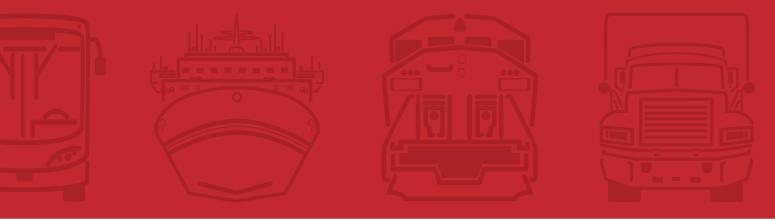
ESCAMBIA COUNTYFREIGHT & LOGISTICS OVERVIEW

FLORIDA DEPARTMENT OF TRANSPORTATION













FDOT MISSION:

THE DEPARTMENT WILL PROVIDE A SAFE TRANSPORTATION SYSTEM THAT ENSURES
THE MOBILITY OF PEOPLE AND GOODS, ENHANCES ECONOMIC PROSPERITY AND
PRESERVES THE QUALITY OF OUR ENVIRONMENT AND COMMUNITIES.







Escambia County

FREIGHT & LOGISTICS OVERVIEW

COUNTY SEAT	LARGEST CITY	AREA	POPULATION	POPULATION GROWTH RATE
Pensacola, FL	Pensacola, FL	894 square miles	297,619	1.1% (2000-2010)

Primary Economic Development Contact: http://www.co.escambia.fl.us

- Escambia County is home to the United States Navy Blue Angels.
- Recognized as the "Western Gate to the Sunshine State", Escambia County is linked to 22 other states along 21,000 route miles of railroad track operated by CSX Corporation.
- Almost 45,000 military veterans make their home in the region, providing a pool of focused, highly-skilled employees; and excellent vocational training is available through several facilities in Escambia County.



Top 5 Growing Industries

INDUSTRY	NET JOB CREATION
1. Retail Trade	2,303
2. Health Care and Social Assistance	1,360
3. Accommodation and Food Services	1,096
4. Finance and Insurance	631
5. Public Administration	222

Source: Florida Department of Economic Opportunity. Labor Market Statistics Center. LEHD State of Florida County Reports-Quarterly Workforce Indicators 2010-2011



Largest Industry Sectors by Employment

INDUSTRY SECTORS	% OF WORKFORCE
1. Trade, Transportation, and Utilities	20.1%
2. Education and Health Services	20.0%
3. Leisure and Hospitality	12.0%

Source: Enterprise Florida



Major Private Sector Employers

EMPLOYER	BUSINESS LINE	NUMBER OF EMPLOYEES
1. Sacred Heart Health System	Health Care Service	5,000
2. Baptist Health Care	Health Care Service	3,163
3. Lakeview Center	Health Care Service	2,000
4. Gulf Power Company	Electric Utility	1,400
5. Ascend Performance Materials	Nylon Fiber/ Industrial Organic Chemicals	1,300

Source: Enterprise Florida

Key Transportation and Freight Facilities

STRATEGIC INTERMODAL SYSTEM (SIS) HIGHWAYS



I-10, I-110, US 29

SIS RAILROADS



CSX

SIS AIRPORTS



Pensacola Gulf Coast Regional Airport

SEAPORTS



Port of Pensacola

NON SIS STATE HIGHWAYS



US 90, US 98, SR 97, SR 292

GENERAL AVIATION AIRPORTS



Coastal Airport, Ferguson Airport



Top Imports


•	
INBOUND FREIGHT	TRUCK TONNAGE
1. Coal	1,512,869
2. Bulk Movement in Boxcars	799,643
3. Petroleum or Coal Products	782,768
4. Food or Kindred Products	560,005
5. Chemicals or Allied Products	491.347

Source: IHS Global Inc.'s Transearch, 2011

Top Exports

OUTBOUND FREIGHT	TRUCK TONNAGE
1. Nonmetallic Minerals	1,423,994
2. Bulk Movement in Boxcars	1,127,442
3. Clay, Concrete, Glass or Stone	924,259
4. Chemicals or Allied Products	220,676
5. Pulp, Paper or Allied Products	152,870

Source: IHS Global Inc.'s Transearch, 2011



Top Trading Partners

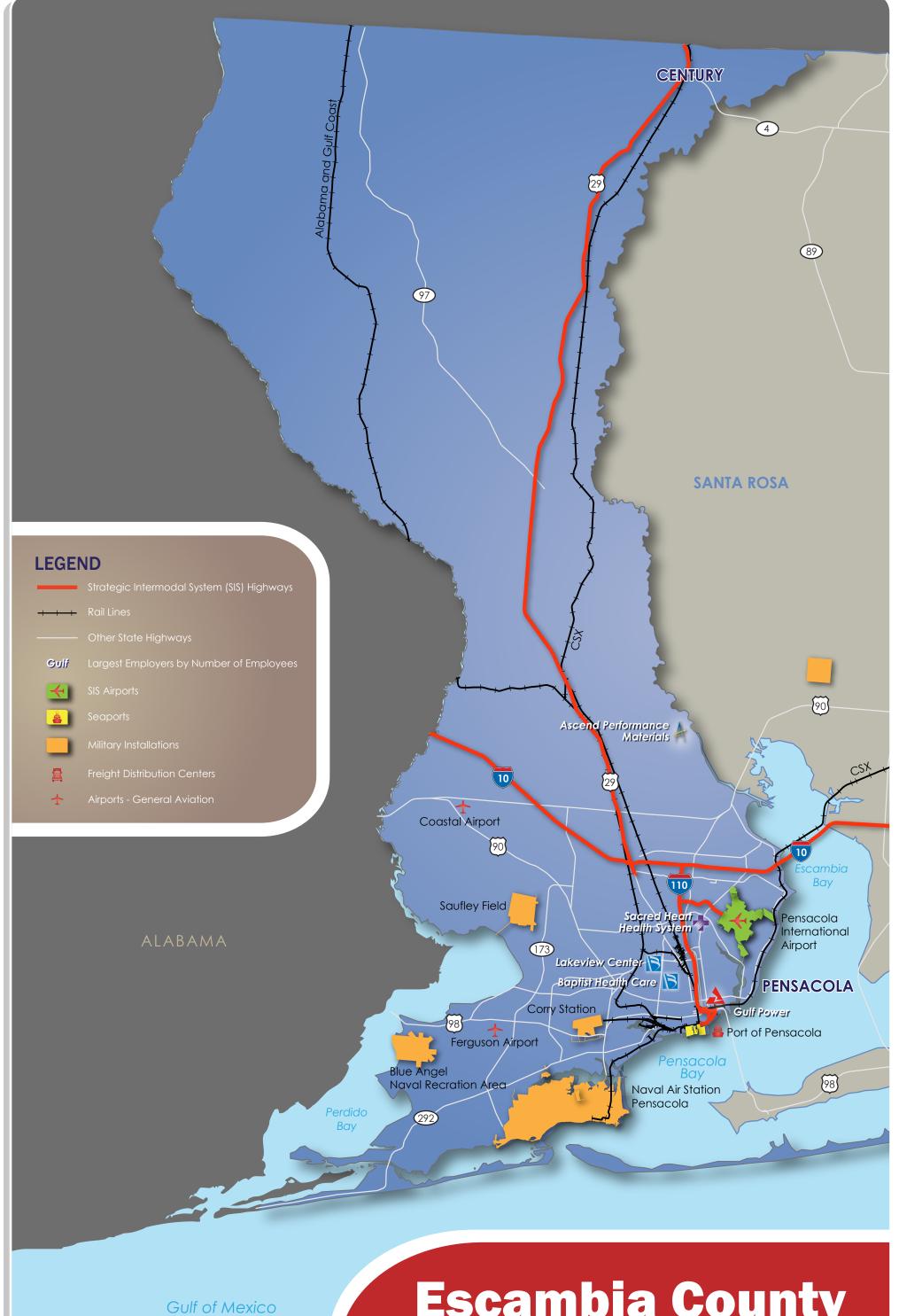
IMPORTS	TRUCK TONNAGE
Mobile County, AL	1,252,161
Jackson County, MS	333,386
Miami-Dade County, FL	282,104
Escambia County, AL	269,259
Jefferson County, AL	250,951

Source: IHS Global Inc.'s Transearch, 2011

Top Trading Partners

EXPORTS	TRUCK TONNAGE
Baldwin County, AL	1,058,240
Santa Rosa County, FL	270,555
Mobile County, AL	217,362
Escambia County, AL	188,734
Hillsborough County, FL	140,633

Source: IHS Global Inc.'s Transearch, 2011



Escambia County
FREIGHT INFRASTRUCTURE

Florida

FREIGHT & LOGISTICS OVERVIEW

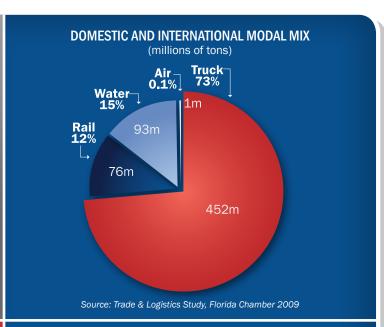
POPULATION	U.S. POPULATION RANK	AREA	U.S. AREA RANK	POPULATION GROWTH RATE
18.8 million	4th	53,625 sq. mi.	22nd	17.6% (2000-2010)

Chamber of Commerce website: http://www.flchamber.org



- 2. Education and Health Services
- 3. Government Services
- 4. Professional and Business Services
- 5. Healthcare and Social Assistance
- 6. Leisure and Hospitality


Source: Department of Economic Opportunity-Current Employment Statistics (2012)



Top Business Sector Initiatives for Retention and Promotion

- 1. Clean Energy
- 2. Information Technology
- 3. Life Sciences
- 4. Aviation/ Aerospace
- 5. Homeland Security/ Defense
- 6. Financial/ Professional Services

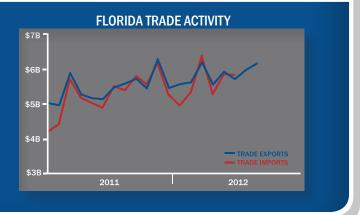
Source: Florida Chamber of Commerce



Top International Trade Partners

The state of Florida is a major international hub accounting for approximately \$149 billion in international trade activity in 2011.

EXPORTS	IMPORTS
1. Switzerland 😛	1. China
2. Brazil	2. Mexico
3. Venezuela	3. Japan
4. Canada	4. Canada
5. Colombia	5. Colombia
Source: Trade & Logistics Stu 2009	udy, Florida Chamber



Florida infrastructure moves 762 million tons of freight traffic annually. The state highway system sees 195,755 million annual vehicle miles of travel. Truck travel accounted for approximately 11% of vehicle miles traveled on the SIS in 2010.

Florida has over 2,700 miles of rail lines, which move over 98 million tons of freight annually.

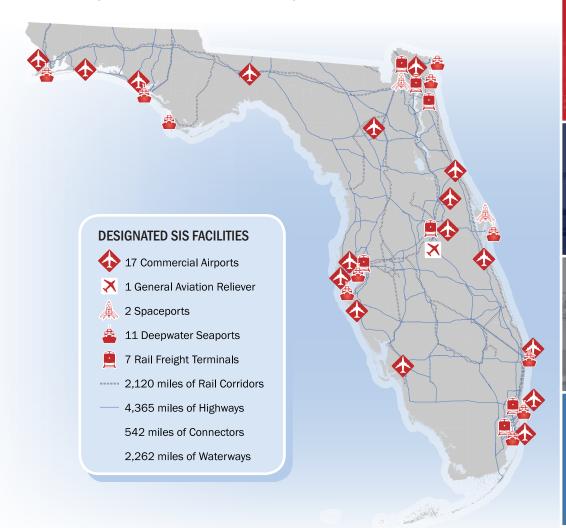
Florida's Strategic Intermodal System (SIS)

- Strategic Consists of statewide and regionally significant facilities and services
- **Intermodal** Contains all forms of transportation for moving both people and goods, including linkages for smooth and efficient transfers between modes and major facilities
- **System** Integrates individual facilities, services, forms of transportation (modes) and linkages into a single, integrated transportation network

The SIS was established to:

- Efficiently serve the mobility needs of Florida's citizens, businesses and visitors
- Help Florida become a worldwide economic leader, enhance economic prosperity and competitiveness, enrich quality of life and reflect responsible environmental stewardship





Florida has 784 aviation facilities, 129 public use, and 19 have commercial service.

The state boasts 2 spaceports and 5 active launch facilities.

Florida's 15 deepwater seaports moved 106.4 million tons of cargo and handled 2.8 million TEU's (20 foot equivalent container unit) in 2010.

Seven of the 15 seaports in Florida carried 12.7 million passengers, 12.1 million of which sailed on multi-day cruises in 2010.

100% of SIS waterborne freight in Florida is on a coastal or international shipping route.

16 Fortune 500 companies have their headquarters in Florida.



136 S. Bronough Street Tallahassee, Florida 32301



800 N. Magnolia Avenue, Suite 1100 Orlando, Florida 32803 (407) 956-5600



1580 Waldo Palmer Lane, Suite 1 Tallahassee, Florida 32308 (850) 921-1119



A message from Governor Scott on the future of Florida's Freight and Trade

FDOT CONTACTS

Ananth Prasad, P.E. Secretary of Transportation Phone (850) 414-5205 Ananth.Prasad@dot.state.fl.us

Juan Flores
Administrator, Freight Logistics &
Passenger Operations
Phone (850) 414-5245
Juan.Flores@dot.state.fl.us

Richard Biter

Assistant Secretary for Intermodal Systems Development Phone (850) 414-5235 Richard.Biter@dot.state.fl.us

Tommy Barfield
District 3, Secretary
Phone (850) 415-9200
Tommy.Barfield@dot.state.fl.us



Federal Legislative Contacts

United States Senate Bill Nelson Phone (202) 224-5274

United States Senate Marco Rubio Phone (202) 224-3071


US House of Representatives District 1, Jeff Miller Phone (202) 225-4136

State Legislative Contacts:

Florida Senate District 2, Don Gaetz Phone (850) 487-5002

Florida House of Representatives District 1, Clay Ingram Phone (850) 717-5001

Florida House of Representatives District 2, Clay Ford Phone (850) 717-5002





In recognition of the significant role that freight mobility plays as an economic driver for the state, an Office of Freight, Logistics and Passenger Operations has been created at FDOT. This office has been tasked with meeting the requirements of legislation in Florida House Bill 599, as well as meeting national freight guidance offered in H.R. 4348, the Moving Ahead for Progress in the 21st Century Act (MAP-21).

HB599 requires FDOT to lead the development of a plan to "enhance the integration and connectivity of the transportation system across and between transportation modes throughout the state." For this reason, Florida is already on schedule to meet MAP-21 guidelines and has become a leader in freight issues through its ongoing work in developing a Freight Mobility and Trade Plan. For more information, please see www.freightmovesflorida.com.