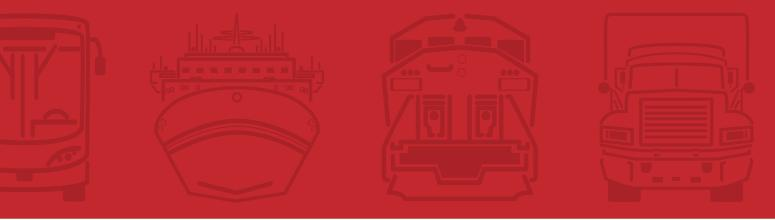
# WALTON COUNTY FREIGHT & LOGISTICS OVERVIEW

### FLORIDA DEPARTMENT OF TRANSPORTATION













#### **FDOT MISSION:**

THE DEPARTMENT WILL PROVIDE A SAFE TRANSPORTATION SYSTEM THAT ENSURES
THE MOBILITY OF PEOPLE AND GOODS, ENHANCES ECONOMIC PROSPERITY AND
PRESERVES THE QUALITY OF OUR ENVIRONMENT AND COMMUNITIES.







# **Walton County**

# FREIGHT & LOGISTICS OVERVIEW

COUNTY SEAT	LARGEST CITY	AREA	POPULATION	POPULATION GROWTH RATE
DeFuniak Springs, FL	DeFuniak Springs, FL	1238 square miles	55,043	35.6% (2000-2010)

Primary Economic Development Contact: http://www.wcedafl.com

- Walton County is one of Florida's fastest growing counties. The county boasts some of the most beautiful beaches in the world, including 16 certified Blue Wave Beaches. The County boasts 16 certified "Blue Wave" Beaches.
- Turpentine was harvested from long leaf pine trees across Walton County and Northwest Florida in the 1800s and early 1900s. Evidence of the activity can still be found in the area forests.



#### **Top 5 Growing Industries**

INDUSTRY	NET JOB CREATION
1. Educational Services	1,290
2. Retail Trade	650
3. Accommodation and Food Services	338
4. Administrative, Support, Waste Management and Remediation Services	71
5. Health Care and Social Assistance	63

Source: Florida Department of Economic Opportunity. Labor Market Statistics Center. LEHD State of Florida County Reports-Quarterly Workforce Indicators 2010-2011



#### **Largest Industry Sectors by Employment**

INDUSTRY SECTORS	% OF WORKFORCE
1. Leisure and Hospitality	23.8%
2. Trade, Transportation, and Utilities	20.9%
3. Education and Health Services	10.4%

Source: Enterprise Florida



#### **Major Private Sector Employers**

EMPLOYER	BUSINESS LINE	NUMBER OF EMPLOYEES
1. Sandestin Golf and Beach Resort	Resort	1,800
2. Sacred Heart on the Emerald Coast	Healthcare	261
3. ResortQuest	Resort/ Property Management	250
4. Publix	Retail	140
5. Hilton Sandestin Beach Golf Resort & Spa	Resort	128

Source: Enterprise Florida

#### **Key Transportation and Freight Facilities** STRATEGIC INTERMODAL I-10, US 331, US 98 SYSTEM (SIS) HIGHWAYS SIS RAILROADS CSX Northwest Florida Regional, Northwest Florida SIS AIRPORTS - Beaches International Airport **SEAPORTS** Port of Panama City NON SIS STATE HIGHWAYS US 90, SR 20, SR 83 **GENERAL AVIATION** DeFuniak Springs Airport **AIRPORTS**

Top Imports			
INBOUND FREIGHT	TRUCK TONNAGE		
1. Petroleum or Coal Products	271,307		
2. Nonmetallic Minerals	155,796		
3. Bulk Movement in Boxcars	152,863		
4. Clay, Concrete, Glass or Stone	70,109		
5. Food or Kindred Products	43.730		

Source: IHS Global Inc.'s Transearch, 2011

## **Top Exports**

OUTBOUND FREIGHT	TRUCK TONNAGE
1. Nonmetallic Minerals	946,280
2. Clay, Concrete, Glass or Stone	152,852
3. Lumber or Wood Products	92,472
4. Farm Products	62,190
5. Petroleum or Coal Products	56,505

Source: IHS Global Inc.'s Transearch, 2011



## **Top Trading Partners**

IMPORTS	TRUCK TONNAGE
Geneva County, AL	71,272
Bay County, FL	70,434
Jackson County, MS	60,578
Mobile County, AL	54,532
Miami-Dade County, FL	52,540

## **Top Trading Partners**

EXPORTS	TRUCK TONNAGE
Okaloosa County, FL	781,968
Bay County, FL	165,758
Escambia County, FL	87,434
Holmes County, FL	44,104
Mobile County, AL	20,918



# **Florida**

## FREIGHT & LOGISTICS OVERVIEW

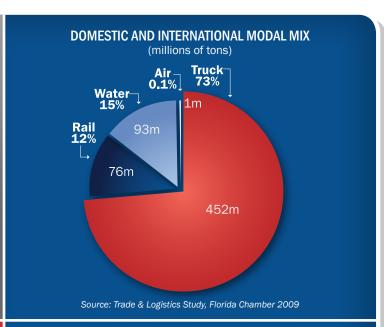
POPULATION	U.S. POPULATION RANK	AREA	U.S. AREA RANK	POPULATION GROWTH RATE
18.8 million	4th	53,625 sq. mi.	22nd	17.6% (2000-2010)

Chamber of Commerce website: http://www.flchamber.org



- 2. Education and Health Services
- 3. Government Services
- 4. Professional and Business Services
- 5. Healthcare and Social Assistance
- 6. Leisure and Hospitality


Source: Department of Economic Opportunity-Current Employment Statistics (2012)



#### **Top Business Sector Initiatives** for Retention and Promotion

- 1. Clean Energy
- 2. Information Technology
- 3. Life Sciences
- 4. Aviation/ Aerospace
- 5. Homeland Security/ Defense
- 6. Financial/ Professional Services

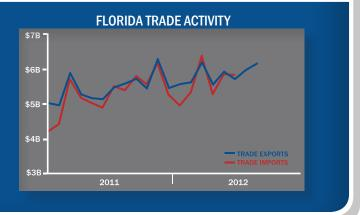
Source: Florida Chamber of Commerce



#### **Top International Trade Partners**

The state of Florida is a major international hub accounting for approximately \$149 billion in international trade activity in 2011.

EXPORTS	IMPORTS
1. Switzerland 😛	1. China
2. Brazil	2. Mexico
3. Venezuela	3. Japan
4. Canada	4. Canada
5. Colombia	5. Colombia
Source: Trade & Logistics Stu	udy, Florida Chamber



Florida infrastructure moves 762 million tons of freight traffic annually. The state highway system sees 195,755 million annual vehicle miles of travel. Truck travel accounted for approximately 11% of vehicle miles traveled on the SIS in 2010.

Florida has over 2,700 miles of rail lines, which move over 98 million tons of freight annually.

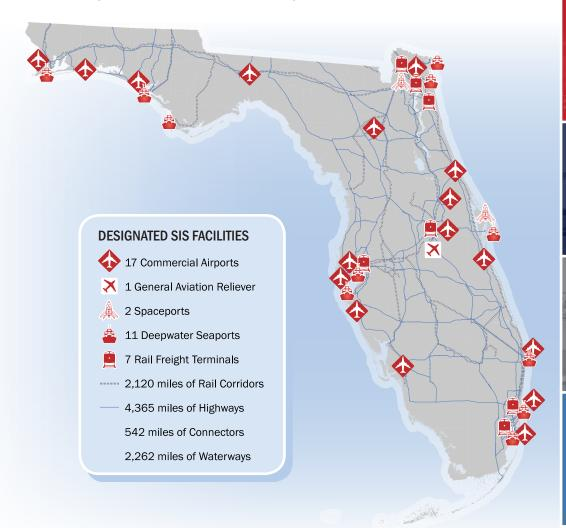
#### Florida's Strategic Intermodal System (SIS)

- Strategic Consists of statewide and regionally significant facilities and services
- **Intermodal** Contains all forms of transportation for moving both people and goods, including linkages for smooth and efficient transfers between modes and major facilities
- **System** Integrates individual facilities, services, forms of transportation (modes) and linkages into a single, integrated transportation network

#### The SIS was established to:

- Efficiently serve the mobility needs of Florida's citizens, businesses and visitors
- Help Florida become a worldwide economic leader, enhance economic prosperity and competitiveness, enrich quality of life and reflect responsible environmental stewardship





Florida has 784 aviation facilities, 129 public use, and 19 have commercial service.

The state boasts 2 spaceports and 5 active launch facilities.

Florida's 15 deepwater seaports moved 106.4 million tons of cargo and handled 2.8 million TEU's (20 foot equivalent container unit) in 2010.

Seven of the 15 seaports in Florida carried 12.7 million passengers, 12.1 million of which sailed on multi-day cruises in 2010.

100% of SIS waterborne freight in Florida is on a coastal or international shipping route.

16 Fortune 500 companies have their headquarters in Florida.



136 S. Bronough Street Tallahassee, Florida 32301



800 N. Magnolia Avenue, Suite 1100 Orlando, Florida 32803 (407) 956-5600



1580 Waldo Palmer Lane, Suite 1 Tallahassee, Florida 32308 (850) 921-1119



A message from Governor Scott on the future of Florida's Freight and Trade

#### **FDOT CONTACTS**

Ananth Prasad, P.E. Secretary of Transportation Phone (850) 414-5205 Ananth.Prasad@dot.state.fl.us

Juan Flores Administrator, Freight Logistics & Passenger Operations Phone (850) 414-5245 Juan.Flores@dot.state.fl.us

#### **Richard Biter**

Assistant Secretary for Intermodal Systems Development Phone (850) 414-5235 Richard.Biter@dot.state.fl.us

Tommy Barfield District 3, Secretary Phone (850) 415-9200 Tommy.Barfield@dot.state.fl.us



**Federal Legislative Contacts** 

United States Senate Bill Nelson Phone (202) 224-5274

United States Senate Marco Rubio Phone (202) 224-3071

**US House of Representatives** District 1, Jeff Miller Phone (202) 225-4136

**State Legislative Contacts:** 

Florida Senate District 1, Greg Evers Phone (850) 487-5001

Florida House of Representatives District 5, Marti Coley Phone (850) 717-5005





In recognition of the significant role that freight mobility plays as an economic driver for the state, an Office of Freight, Logistics and Passenger Operations has been created at FDOT. This office has been tasked with meeting the requirements of legislation in Florida House Bill 599, as well as meeting national freight guidance offered in H.R. 4348, the Moving Ahead for Progress in the 21st Century Act (MAP-21).

HB599 requires FDOT to lead the development of a plan to "enhance the integration and connectivity of the transportation system across and between transportation modes throughout the state." For this reason, Florida is already on schedule to meet MAP-21 guidelines and has become a leader in freight issues through its ongoing work in developing a Freight Mobility and Trade Plan. For more information, please see www.freightmovesflorida.com.