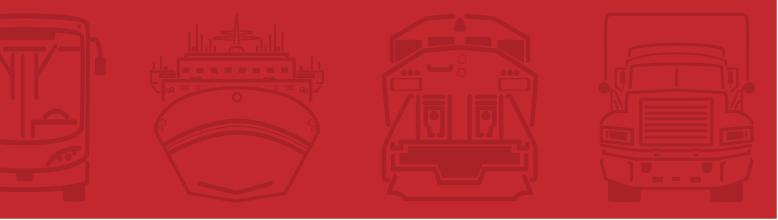
SANTA ROSA COUNTY FREIGHT & LOGISTICS OVERVIEW

FLORIDA DEPARTMENT OF TRANSPORTATION











FDOT MISSION:

THE DEPARTMENT WILL PROVIDE A SAFE TRANSPORTATION SYSTEM THAT ENSURES THE MOBILITY OF PEOPLE AND GOODS, ENHANCES ECONOMIC PROSPERITY AND PRESERVES THE QUALITY OF OUR ENVIRONMENT AND COMMUNITIES.







Santa Rosa County

FREIGHT & LOGISTICS OVERVIEW

COUNTY SEAT	LARGEST CITY	AREA	POPULATION	POPULATION GROWTH RATE
Milton, FL	Milton, FL	1155 square miles	151,372	28.6% (2000-2010)

Primary Economic Development Contact: http://www.teamsantarosa.com

- The City of Milton is roughly five square miles, and has a population of over 7,000 residents.
- Santa Rosa County is host to many festivals throughout the year including a Youth Arts Festival; The Scottish Festival; Indian Days; The Riverwalk Fine Arts Festival; Antique and Craft Shows; July 4th Riverfest; Pace Patriot Days.
- The Gulf Islands National Seashore between Navarre Beach and Pensacola Beach offers nature lovers eight miles of federally protected, undeveloped shoreline—the longest continuous stretch of protected beaches in Northwest Florida.



Top 5 Growing Industries

INDUSTRY	NET JOB CREATION
1. Retail Trade	489
2. Health Care and Social Assistance	448
3. Educational Services	377
4. Professional, Scientific, and Technical Services	339
5. Finance and Insurance	141

Source: Florida Department of Economic Opportunity. Labor Market Statistics Center. LEHD State of Florida County Reports-Ouarterly Workforce Indicators 2010-2011



Largest Industry Sectors by Employment

INDUSTRY SECTORS	% OF WORKFORCE
1. Trade, Transportation, and Utilities	21.2%
2. Leisure and Hospitality	14.1%
3. Education and Health Services	12.9%

Source: Enterprise Florida



Major Private Sector Employers

S LINE NUMBER OF EMPLOYEES
ent Store 1,200
600
Il Service Centers 500
& Cable Service Provider 400
General & Surgical 400
<u>-</u>

Source: Enterprise Florida

Key Transportation and Freight Facilities I-10, SR 87 STRATEGIC INTERMODAL SYSTEM (SIS) HIGHWAYS SIS RAILROADS CSX SIS AIRPORTS Pensacola Gulf Coast Regional **SEAPORTS** Port of Pensacola NON SIS STATE HIGHWAYS US 98, US 90, SR 89 **GENERAL AVIATION** Ft. Walton Beach Airport, Peter Prince Airport



Top Imports

AIRPORTS

INBOUND FREIGHT	TRUCK TONNAGE
1. Nonmetallic Minerals	454,009
2. Bulk Movement in Boxcars	313,876
3. Clay, Concrete, Glass or Stone	120,773
4. Food or Kindred Products	71,442
5. Petroleum or Coal Products	69,293

Source: IHS Global Inc.'s Transearch, 2011

Top Exports

OUTBOUND FREIGHT	TRUCK TONNAGE
1. Clay, Concrete, Glass or Stone	186,747
2. Lumber or Wood Products	172,765
3. Farm Products	43,112
4. Waste or Scrap Materials	20,903
5. Bulk Movement in Boxcars	10,031

Source: IHS Global Inc.'s Transearch, 2011



Top Trading Partners

IMPORTS	TRUCK TONNAGE
Escambia County, FL	270,555
Escambia County, AL	187,405
Miami-Dade County, FL	111,775
Mobile County, AL	70,020
Bay County, FL	26,828

Top Trading Partners

EXPORTS	TRUCK TONNAGE	
Mobile County, AL	119,741	
Escambia County, FL	43,585	
Monroe County, AL	33,948	
Baldwin County, AL	28,627	
Escambia County, AL	18,031	



Florida

FREIGHT & LOGISTICS OVERVIEW

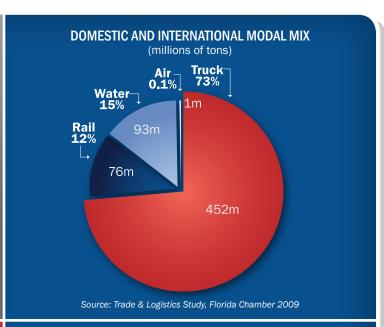
POPULATION	U.S. POPULATION RANK	AREA	U.S. AREA RANK	POPULATION GROWTH RATE
18.8 million	4th	53,625 sq. mi.	22nd	17.6% (2000-2010)

Chamber of Commerce website: http://www.flchamber.org



- 2. Education and Health Services
- 3. Government Services
- 4. Professional and Business Services
- 5. Healthcare and Social Assistance
- 6. Leisure and Hospitality


Source: Department of Economic Opportunity-Current Employment Statistics (2012)



Top Business Sector Initiatives for Retention and Promotion

- 1. Clean Energy
- 2. Information Technology
- 3. Life Sciences
- 4. Aviation/ Aerospace
- 5. Homeland Security/ Defense
- 6. Financial/ Professional Services

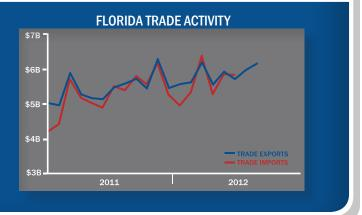
Source: Florida Chamber of Commerce



Top International Trade Partners

The state of Florida is a major international hub accounting for approximately \$149 billion in international trade activity in 2011.

EXPORTS	IMPORTS	
1. Switzerland 😛	1. China	
2. Brazil	2. Mexico	
3. Venezuela	3. Japan	
4. Canada	4. Canada	
5. Colombia	5. Colombia	
Source: Trade & Logistics Study, Florida Chamber		



Florida infrastructure moves 762 million tons of freight traffic annually. The state highway system sees 195,755 million annual vehicle miles of travel. Truck travel accounted for approximately 11% of vehicle miles traveled on the SIS in 2010.

Florida has over 2,700 miles of rail lines, which move over 98 million tons of freight annually.

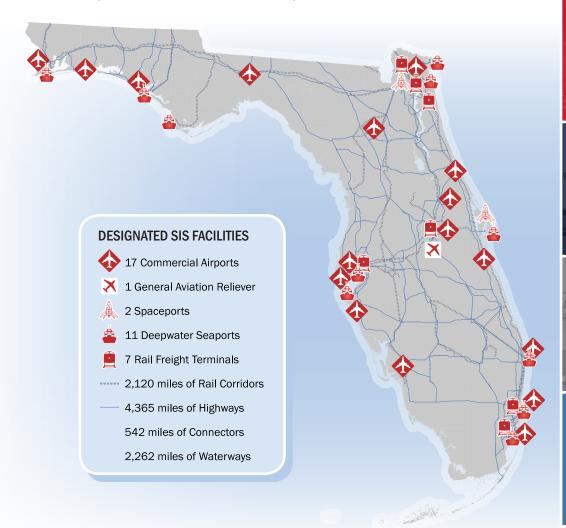
Florida's Strategic Intermodal System (SIS)

- Strategic Consists of statewide and regionally significant facilities and services
- **Intermodal** Contains all forms of transportation for moving both people and goods, including linkages for smooth and efficient transfers between modes and major facilities
- **System** Integrates individual facilities, services, forms of transportation (modes) and linkages into a single, integrated transportation network

The SIS was established to:

- Efficiently serve the mobility needs of Florida's citizens, businesses and visitors
- Help Florida become a worldwide economic leader, enhance economic prosperity and competitiveness, enrich quality of life and reflect responsible environmental stewardship





Florida has 784 aviation facilities, 129 public use, and 19 have commercial service.

The state boasts 2 spaceports and 5 active launch facilities.

Florida's 15 deepwater seaports moved 106.4 million tons of cargo and handled 2.8 million TEU's (20 foot equivalent container unit) in 2010.

Seven of the 15 seaports in Florida carried 12.7 million passengers, 12.1 million of which sailed on multi-day cruises in 2010.

100% of SIS waterborne freight in Florida is on a coastal or international shipping route.

16 Fortune 500 companies have their headquarters in Florida.



136 S. Bronough Street Tallahassee, Florida 32301



800 N. Magnolia Avenue, Suite 1100 Orlando, Florida 32803 (407) 956-5600



1580 Waldo Palmer Lane, Suite 1 Tallahassee, Florida 32308 (850) 921-1119



A message from Governor Scott on the future of Florida's Freight and Trade

FDOT CONTACTS

Ananth Prasad, P.E. Secretary of Transportation Phone (850) 414-5205 Ananth.Prasad@dot.state.fl.us

Juan Flores
Administrator, Freight Logistics &
Passenger Operations
Phone (850) 414-5245
Juan.Flores@dot.state.fl.us

Richard Biter

Assistant Secretary for Intermodal Systems Development Phone (850) 414-5235 Richard.Biter@dot.state.fl.us

Tommy Barfield
District 3, Secretary
Phone (850) 415-9200
Tommy.Barfield@dot.state.fl.us



Federal Legislative Contacts

United States Senate Bill Nelson Phone (202) 224-5274

United States Senate Marco Rubio Phone (202) 224-3071

US House of Representatives District 1, Jeff Miller Phone (202) 225-4136

State Legislative Contacts:

Florida Senate District 2, Don Gaetz Phone (850) 487-5002

Florida House of Representatives District 2, Clay Ford Phone (850) 717-5002

Florida House of Representatives District 3, Doug Broxson Phone (850) 717-5003





In recognition of the significant role that freight mobility plays as an economic driver for the state, an Office of Freight, Logistics and Passenger Operations has been created at FDOT. This office has been tasked with meeting the requirements of legislation in Florida House Bill 599, as well as meeting national freight guidance offered in H.R. 4348, the Moving Ahead for Progress in the 21st Century Act (MAP-21).

HB599 requires FDOT to lead the development of a plan to "enhance the integration and connectivity of the transportation system across and between transportation modes throughout the state." For this reason, Florida is already on schedule to meet MAP-21 guidelines and has become a leader in freight issues through its ongoing work in developing a Freight Mobility and Trade Plan. For more information, please see www.freightmovesflorida.com.