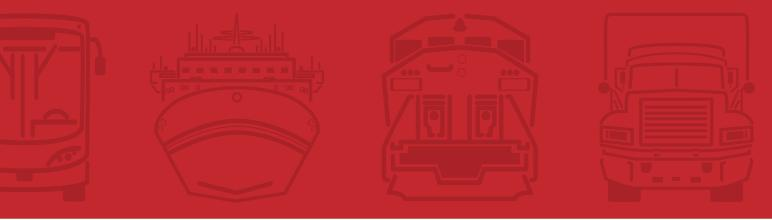
# LEE COUNTY FREIGHT & LOGISTICS OVERVIEW

#### FLORIDA DEPARTMENT OF TRANSPORTATION













#### **FDOT MISSION:**

THE DEPARTMENT WILL PROVIDE A SAFE TRANSPORTATION SYSTEM THAT ENSURES
THE MOBILITY OF PEOPLE AND GOODS, ENHANCES ECONOMIC PROSPERITY AND
PRESERVES THE QUALITY OF OUR ENVIRONMENT AND COMMUNITIES.







# Lee County

## FREIGHT & LOGISTICS OVERVIEW

COUNTY SEAT	LARGEST CITY	AREA	POPULATION	POPULATION GROWTH RATE
Fort Myers, FL	Cape Coral, FL	1212 square miles	618,754	40.3% (2000-2010)

Primary Economic Development Contact: http://www.fortmyersregionalpartnership.com

- Two of the most prolific innovators of American industry, Thomas Edison and Henry Ford, spent their winters in Fort Myers, and left behind the Edison and Ford Winter Estates.
- Both the Boston Red Sox and the Minnesota Twins call Lee County their Major League Baseball spring training home.

5. Real Estate, Rental, and Leasing

• There are over 50 miles of public accessible coastlines and beaches.



#### **Top 5 Growing Industries INDUSTRY NET JOB CREATION** 1. Administrative, Support, Waste, and Remediation 3.956 2. Wholesale Trade 3,036 3. Professional, Scientific, and Technical Services 2,900 2,365 4. Retail Trade

Source: Florida Department of Economic Opportunity. Labor Market Statistics Center. LEHD State of Florida County Reports-Quarterly Workforce Indicators 2010-2011



### **Largest Industry Sectors by Employment**

INDUSTRY SECTORS	% OF WORKFORCE
1. Trade, Transportation, and Utilities	21.9%
2. Leisure and Hospitality	15.0%
3. Education and Health Services	12.1%




### **Major Private Sector Employers**

EMPLOYER	BUSINESS LINE	NUMBER OF EMPLOYEES
1. Publix Supermarkets	Grocer, Retail	4,215
2. Wal-Mart Super Center	General Merchandise, Retail	2,071
3. Chico's FAS, Inc.	Corporate Headquarters- Women's Clothing	1,120
4. Bonita Bay Group	Real Estate Development	700
5. Goodwill Industries	Non-Profit, Retail	615

## **Key Transportation and Freight Facilities**

STRATEGIC INTERMODAL SYSTEM (SIS) HIGHWAYS		I-75, SR 80, SR 82
SIS RAILROADS		Seminole Gulf
SIS AIRPORTS	1	Southwest Florida International Airport
SEAPORTS		Manatee County Port Authority
NON SIS STATE HIGHWAYS	FL	US 41, SR 78, SR 31
GENERAL AVIATION AIRPORTS	+	Page Field Airport



#### **Top Imports**

Source: IHS Global Inc.'s Transearch, 2011

2,192

INBOUND FREIGHT	TRUCK TONNAGE
1. Bulk Movement in Boxcars	1,690,889
2. Petroleum or Coal Products	1,348,770
3. Nonmetallic Minerals	1,043,203
4. Clay, Concrete, Glass or Stone	718,743
5. Food or Kindred Products	676,425

#### **Top Exports**

OUTBOUND FREIGHT	TRUCK TONNAGE		
1. Nonmetallic Minerals	1,405,686		
2. Bulk Movement in Boxcars	916,654		
3. Clay, Concrete, Glass or Stone	870,132		
4. Farm Products	215,442		
5. Food or Kindred Products	153,625		



## IMPORT

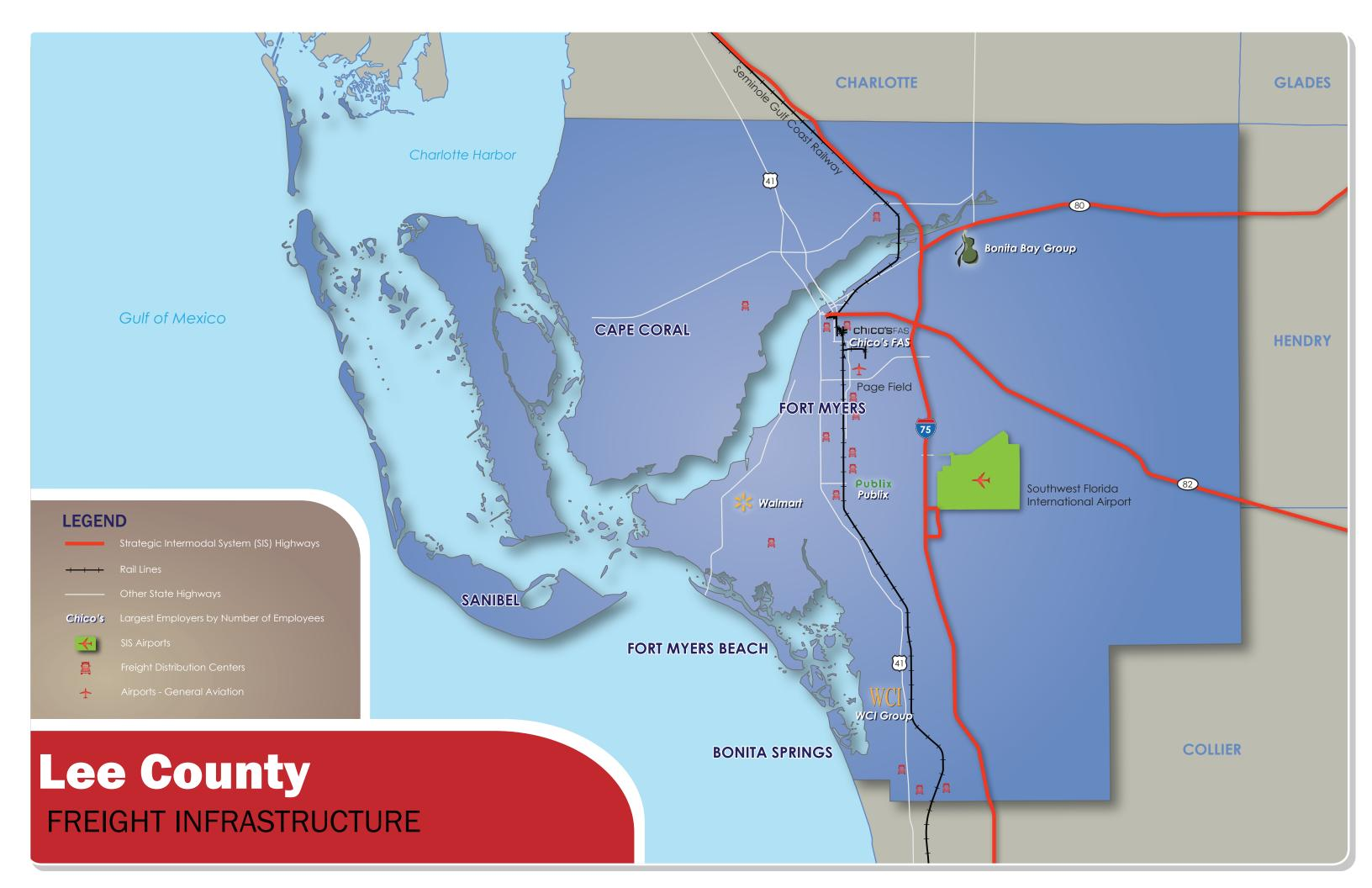
## **Top Trading Partners**

IMPORTS	TRUCK TONNAG
Miami-Dade County, FL	1,169,725
Broward County, FL	1,060,738
Charlotte County, FL	784,654
Hillsborough County, FL	377,662
Polk County, FL	321,342



## **Top Trading Partners**

EXPORTS	TRUCK TONNAGE
Collier County, FL	1,282,815
Miami-Dade County, FL	339,944
Charlotte County, FL	337,031
Broward County, FL	158,249
Hillsborough County, FL	149,019
Source: IUS Global Ing 's Transparch, 2011	



# **Florida**

## FREIGHT & LOGISTICS OVERVIEW

POPULATION	U.S. POPULATION RANK	AREA	U.S. AREA RANK	POPULATION GROWTH RATE
18.8 million	4th	53,625 sq. mi.	22nd	17.6% (2000-2010)

Chamber of Commerce website: http://www.flchamber.org



#### **Top Business Sector Initiatives** for Retention and Promotion

Source: Department of Economic Opportunity-Current Employment Statistics (2012)

5. Healthcare and Social Assistance

- 1. Clean Energy
- 2. Information Technology

6. Leisure and Hospitality

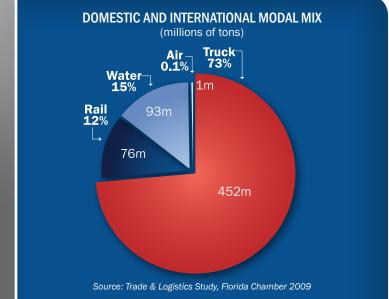
- 3. Life Sciences
- 4. Aviation/ Aerospace
- 5. Homeland Security/ Defense
- 6. Financial/ Professional Services


Source: Florida Chamber of Commerce

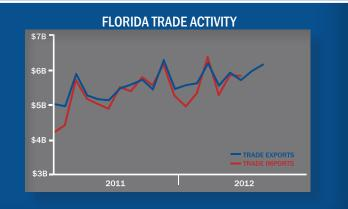
### **Top International Trade Partners**

The state of Florida is a major international hub accounting for ap proximately \$149 billion in international trade activi in 2011.

	<b>EXPORTS</b>	IMPORTS
	1. Switzerland 😛	1. China
	2. Brazil	2. Mexico
1	3. Venezuela	3. Japan
	4. Canada	4. Canada
tv	5. Colombia	5. Colombia







Florida infrastructure moves 762 million tons of freight traffic annually.

The state highway system sees 195.755 million annual vehicle miles of travel.

Truck travel accounted for approximately 11% of vehicle miles traveled on the SIS in 2010.

Florida has over 2,700 miles of rail lines, which move over 98 million tons of freight annually.

Florida has 784 aviation facilities, 129 public

use, and 19 have

commercial service.

#### Florida's Strategic Intermodal System (SIS)

- Strategic Consists of statewide and regionally significant facilities and services
- Intermodal Contains all forms of transportation for moving both people and goods, including linkages for smooth and efficient transfers between modes and major facilities
- System Integrates individual facilities, services, forms of transportation (modes) and linkages into a single, integrated transportation network

#### The SIS was established to:

- Efficiently serve the mobility needs of Florida's citizens, businesses and visitors
- Help Florida become a worldwide economic leader, enhance economic prosperity and competitiveness, enrich quality of life and reflect responsible environmental stewardship



The state boasts 2 spaceports and 5 active

launch facilities.

Florida's 15 deepwater seaports moved 106.4 million tons of cargo and handled 2.8 million TEU's (20 foot equivalent container unit) in 2010.

**Seven of the 15 seaports** in Florida carried 12.7 million passengers, 12.1 million of which sailed on multi-day cruises in 2010.

100% of SIS waterborne freight in Florida is on a coastal or international shipping route.

**16 Fortune 500** companies have their headquarters in Florida.

**DESIGNATED SIS FACILITIES** 17 Commercial Airports X 1 General Aviation Reliever 2 Spaceports 4 11 Deepwater Seaports 7 Rail Freight Terminals 2,120 miles of Rail Corridors 4,365 miles of Highways 542 miles of Connectors 2,262 miles of Waterways



136 S. Bronough Street Tallahassee, Florida 32301



800 N. Magnolia Avenue, Suite 1100 Orlando, Florida 32803 (407) 956-5600



1580 Waldo Palmer Lane, Suite 1 Tallahassee, Florida 32308 (850) 921-1119



A message from Governor Scott on the future of Florida's Freight and Trade

#### **FDOT CONTACTS**

**Ananth Prasad, P.E. Secretary of Transportation** Phone (850) 414-5205 Ananth.Prasad@dot.state.fl.us

**Juan Flores** Administrator, Freight Logistics & **Passenger Operations** Phone (850) 414-5245 Juan.Flores@dot.state.fl.us

#### **Richard Biter**

**Assistant Secretary for Intermodal Systems Development** Phone (850) 414-5235 Richard.Biter@dot.state.fl.us

**Bill Hattaway** 

District 1, Secretary Phone (863) 519-2201 Billy.Hattaway@dot.state.fl.us



#### **Federal Legislative Contacts**

**United States Senate** Bill Nelson Phone (202) 224-5274

**United States Senate** Marco Rubio Phone (202) 224-3041

**US House of Representatives** District 17, Thomas Rooney Phone (202) 225-5792

**US House of Representatives** District 19, Trey Radel Phone (202) 225-2536

**State Legislative Contacts:** 

Florida Senate District 23, Garrett Richter Phone (850) 487-5023

Florida Senate District 30, Lizbeth Benacquisto Phone (850) 487-5030

Florida House of Representatives District 77, Dane Eagle Phone (850) 717-5077

Florida House of Representatives District 78, Heather Dawes Fitzenhagen Phone (850) 717-5078

Florida House of Representatives District 79, Matt Caldwell Phone (850) 717-5079





In recognition of the significant role that freight mobility plays as an economic driver for the state, an Office of Freight, Logistics and Passenger Operations has been created at FDOT. This office has been tasked with meeting the requirements of legislation in Florida House Bill 599, as well as meeting national freight guidance offered in H.R. 4348, the Moving Ahead for Progress in the 21st Century Act (MAP-21).

HB599 requires FDOT to lead the development of a plan to "enhance the integration and connectivity transportation modes throughout the state." For this 21 guidelines and has become a leader in freight issues through its ongoing work in developing a Freight Mobility and Trade Plan. For more information, please see www.freightmovesflorida.com.