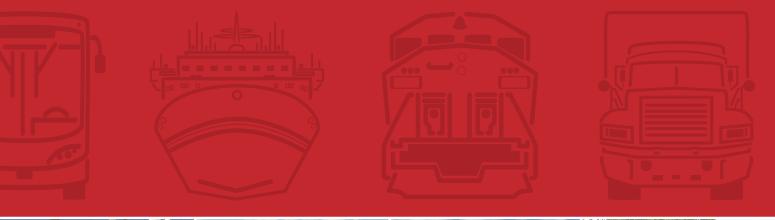
HOLMES COUNTY FREIGHT & LOGISTICS OVERVIEW

FLORIDA DEPARTMENT OF TRANSPORTATION













FDOT MISSION:

THE DEPARTMENT WILL PROVIDE A SAFE TRANSPORTATION SYSTEM THAT ENSURES
THE MOBILITY OF PEOPLE AND GOODS, ENHANCES ECONOMIC PROSPERITY AND
PRESERVES THE QUALITY OF OUR ENVIRONMENT AND COMMUNITIES.







Holmes County

FREIGHT & LOGISTICS OVERVIEW

COUNTY SEAT	LARGEST CITY	AREA	POPULATION	POPULATION GROWTH RATE
Bonifay, FL	Bonifay, FL	489 square miles	19,927	7.3% (2000-2010)

Primary Economic Development Contact: http://www.holmescountyonline.com

- Holmes County was established on Jan 7, 1848 as the State's twenty-seventh county. It was the second county established after the Florida Territory achieved statehood in 1845.
- According to the Census of 1850 the population was recorded as 1,205. Today the population is estimated to be approximately 20,000.
- The county is centrally located between several installations; Tyndall and Eglin air force bases, Naval Surface Warfare Center, Pensacola Naval Air Station, and Forts Rucker and Benning army installations.



Top 5 Growing Industries

INDUSTRY	NET JOB CREATION
1. Retail Trade	74
2 Administrative, Support, Waste Management, and Remediation Services	10
3. Educational Services	3
4. Information	2

Source: Florida Department of Economic Opportunity. Labor Market Statistics Center. LEHD State of Florida County Reports-Quarterly Workforce Indicators 2010-2011



Largest Industry Sectors by Employment

INDUSTRY SECTORS	% OF WORKFORCE
1. Public Administration	20.7%
2. Trade, Transportation, and Utilities	14.2%
3. Construction	6.0%

Source: Enterprise Florida



Major Private Sector Employers

EMPLOYER	BUSINESS LINE	NUMBER OF EMPLOYEES
1. Bonifay Nursing & rehab	Healthcare	200
2. Piggly Wiggly	Retail Grocer	80
3. LKQ	Salvage	40
4. Bonifay IGA	Retail Grocer	36
5. Jerkin's Inc.	Building Materials/Concrete/Garden Center	30

Source: Enterprise Florida

Key Transportation and Freight Facilities STRATEGIC INTERMODAL I-10, SR 79 SYSTEM (SIS) HIGHWAYS SIS RAILROADS CSX Northwest Florida - Beaches International SIS AIRPORTS Airport **SEAPORTS** Port of Panama City NON SIS STATE HIGHWAYS US 90, SR 2, SR 81 **GENERAL AVIATION Tri-County Airport AIRPORTS**



Top Imports

INBOUND FREIGHT	TRUCK TONNAGE
1. Nonmetallic Minerals	193,810
2. Food or Kindred Products	47,856
3. Bulk Movement in Boxcars	41,075
4. Clay, Concrete, Glass or Stone	21,923
5. Farm Products	21,299

Source: IHS Global Inc.'s Transearch, 2011

ource: IHS Global Inc.'s Transearch, 2011

Top Exports

OUTBOUND FREIGHT	TRUCK TONNAGE
1. Clay, Concrete, Glass or Stone	114,480
2. Farm Products	71,925
3. Nonmetallic Minerals	68,972
4. Lumber or Wood Products	48,292
5. Food or Kindred Products	12,090

Source: IHS Global Inc.'s Transearch, 2011



Holmes County



IMPORTS	TRUCK TONNAGE
Covington County, AL	94,764
Geneva County, AL	51,284
Walton County, FL	44,104
Miami-Dade County, FL	14,641
Jackson County, MS	13,854

EXPORTS	TRUCK TONNAGE
Escambia County, FL	55,011
Mobile County, AL	38,475
Dale County, AL	23,820
Okaloosa County, FL	21,974
Houston County, AL	20,242

Source: IHS Global Inc.'s Transearch, 2011



Florida

FREIGHT & LOGISTICS OVERVIEW

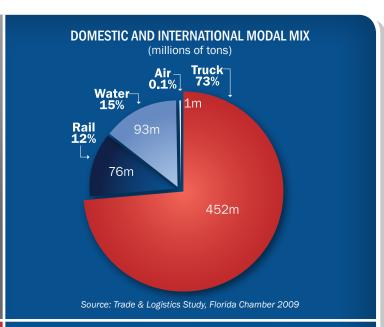
POPULATION	U.S. POPULATION RANK	AREA	U.S. AREA RANK	POPULATION GROWTH RATE
18.8 million	4th	53,625 sq. mi.	22nd	17.6% (2000-2010)

Chamber of Commerce website: http://www.flchamber.org



- 2. Education and Health Services
- 3. Government Services
- 4. Professional and Business Services
- 5. Healthcare and Social Assistance
- 6. Leisure and Hospitality


Source: Department of Economic Opportunity-Current Employment Statistics (2012)



Top Business Sector Initiatives for Retention and Promotion

- 1. Clean Energy
- 2. Information Technology
- 3. Life Sciences
- 4. Aviation/ Aerospace
- 5. Homeland Security/ Defense
- 6. Financial/ Professional Services

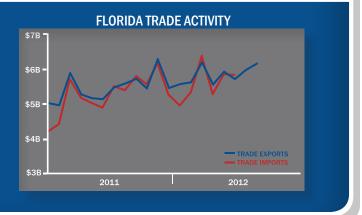
Source: Florida Chamber of Commerce



Top International Trade Partners

The state of Florida is a major international hub accounting for approximately \$149 billion in international trade activity in 2011.

EXPORTS	IMPORTS
1. Switzerland 😛	1. China
2. Brazil	2. Mexico
3. Venezuela	3. Japan
4. Canada	4. Canada
5. Colombia	5. Colombia
Source: Trade & Logistics Stu	udy, Florida Chamber



Florida infrastructure moves 762 million tons of freight traffic annually. The state highway system sees 195,755 million annual vehicle miles of travel. Truck travel accounted for approximately 11% of vehicle miles traveled on the SIS in 2010.

Florida has over 2,700 miles of rail lines, which move over 98 million tons of freight annually.

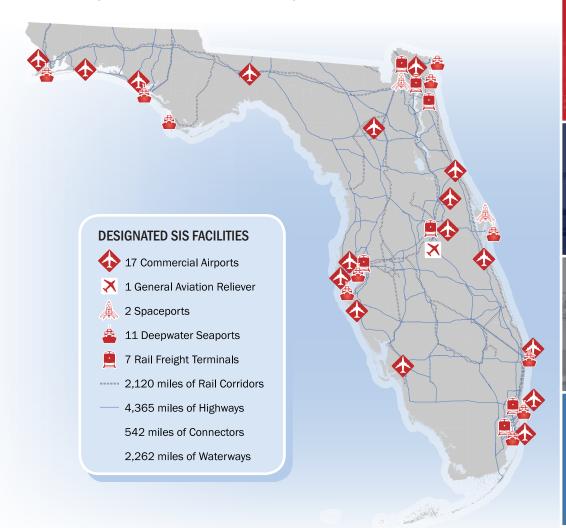
Florida's Strategic Intermodal System (SIS)

- Strategic Consists of statewide and regionally significant facilities and services
- **Intermodal** Contains all forms of transportation for moving both people and goods, including linkages for smooth and efficient transfers between modes and major facilities
- **System** Integrates individual facilities, services, forms of transportation (modes) and linkages into a single, integrated transportation network

The SIS was established to:

- Efficiently serve the mobility needs of Florida's citizens, businesses and visitors
- Help Florida become a worldwide economic leader, enhance economic prosperity and competitiveness, enrich quality of life and reflect responsible environmental stewardship





Florida has 784 aviation facilities, 129 public use, and 19 have commercial service.

The state boasts 2 spaceports and 5 active launch facilities.

Florida's 15 deepwater seaports moved 106.4 million tons of cargo and handled 2.8 million TEU's (20 foot equivalent container unit) in 2010.

Seven of the 15 seaports in Florida carried 12.7 million passengers, 12.1 million of which sailed on multi-day cruises in 2010.

100% of SIS waterborne freight in Florida is on a coastal or international shipping route.

16 Fortune 500 companies have their headquarters in Florida.



136 S. Bronough Street Tallahassee, Florida 32301



800 N. Magnolia Avenue, Suite 1100 Orlando, Florida 32803 (407) 956-5600



1580 Waldo Palmer Lane, Suite 1 Tallahassee, Florida 32308 (850) 921-1119



A message from Governor Scott on the future of Florida's Freight and Trade

FDOT CONTACTS

Ananth Prasad, P.E. Secretary of Transportation Phone (850) 414-5205 Ananth.Prasad@dot.state.fl.us

Juan Flores
Administrator, Freight Logistics &
Passenger Operations
Phone (850) 414-5245
Juan.Flores@dot.state.fl.us

Richard Biter

Assistant Secretary for Intermodal Systems Development Phone (850) 414-5235 Richard.Biter@dot.state.fl.us

Tommy Barfield
District 3, Secretary
Phone (850) 415-9200
Tommy.Barfield@dot.state.fl.us



Federal Legislative Contacts

United States Senate Bill Nelson Phone (202) 224-5274

United States Senate Marco Rubio Phone (202) 224-3071

US House of Representatives District 1, Jeff Miller Phone (202) 225-4136

US House of Representatives District 2, Steve Southerland Phone (202) 225-5235

State Legislative Contacts:

Florida Senate District 1, Greg Evers Phone (850) 487-5001

Florida House of Representatives District 5, Marti Coley Phone (850) 717-5005





In recognition of the significant role that freight mobility plays as an economic driver for the state, an Office of Freight, Logistics and Passenger Operations has been created at FDOT. This office has been tasked with meeting the requirements of legislation in Florida House Bill 599, as well as meeting national freight guidance offered in H.R. 4348, the Moving Ahead for Progress in the 21st Century Act (MAP-21).

HB599 requires FDOT to lead the development of a plan to "enhance the integration and connectivity of the transportation system across and between transportation modes throughout the state." For this reason, Florida is already on schedule to meet MAP-21 guidelines and has become a leader in freight issues through its ongoing work in developing a Freight Mobility and Trade Plan. For more information, please see www.freightmovesflorida.com.