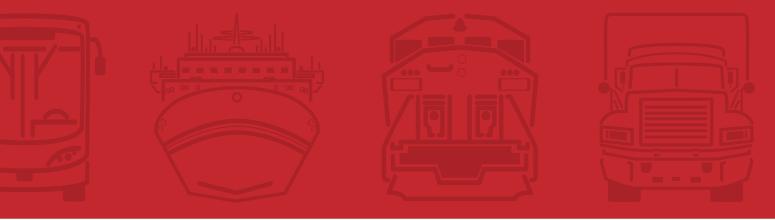
# GILCHRIST COUNTY FREIGHT & LOGISTICS OVERVIEW

#### FLORIDA DEPARTMENT OF TRANSPORTATION













#### **FDOT MISSION:**

THE DEPARTMENT WILL PROVIDE A SAFE TRANSPORTATION SYSTEM THAT ENSURES
THE MOBILITY OF PEOPLE AND GOODS, ENHANCES ECONOMIC PROSPERITY AND
PRESERVES THE QUALITY OF OUR ENVIRONMENT AND COMMUNITIES.







# **Gilchrist County**

## FREIGHT & LOGISTICS OVERVIEW

| COUNTY SEAT | LARGEST CITY | AREA             | POPULATION | POPULATION GROWTH RATE |
|-------------|--------------|------------------|------------|------------------------|
| Trenton, FL | Trenton, FL  | 356 square miles | 16,939     | 17.3% (2000-2010)      |

Primary Economic Development Contact: http://www.gadsdenfla.com/

- Gilchrist County is Florida's 67th county. It was formed on December 4, 1925 and is the smallest county in the state.
- The City of Fanning Springs is known as "Gateway to the Suwannee River" and is one of the rare Florida cities that span two counties: Levy and Gilchrist.
- Gilchrist County is named after Florida's 20th Governor, Albert Waller Gilchrist.



#### **Top 5 Growing Industries**

| INDUSTRY  | NET JOB CREATION |
|---|------------------|
| 1. Health Care and Social Assistance                | 46               |
| 2. Agriculture, Forestry, Fishing and Hunting       | 45               |
| 3. Accommodation and Food Services                  | 23               |
| 4. Professional, Scientific, and Technical Services | 22               |
| 5. Educational Services                             | 17               |
|   |                  |

Source: Florida Department of Economic Opportunity. Labor Market Statistics Center. LEHD State of Florida County Reports-Quarterly Workforce Indicators 2010-2011



#### **Largest Industry Sectors by Employment**

| INDUSTRY SECTORS                        | % OF WORKFORCE |
|---|----------------|
| 1. Public Administration                | 15.2%          |
| 2. Trade, Transportation, and Utilities | 11.6%          |
| 3. Natural Resources and Mining         | 9.9%           |

Source: Enterprise Florida



#### **Major Private Sector Employers**

| EMPLOYER                         | BUSINESS LINE            | NUMBER OF<br>EMPLOYEES |
|----------------------------------|--------------------------|------------------------|
| 1. Ayers Health & Rehabilitation | Rehabilitation & Nursing | 711                    |
| 2. CCDA Waters                   | Water Bottling Plant     | 400                    |
| 3. Tri-County Health Center      | Nursing Home             | 200                    |
| 4. Alliance Dairy                | Dairy                    | 125                    |
| 5. North Florida Holsteins       | Dairy                    | 120                    |
|                                  |                          |                        |

Source: Enterprise Florida

# Key Transportation and Freight Facilities STRATEGIC INTERMODAL SYSTEM (SIS) HIGHWAYS US 19, SR 26 SIS RAILROADS Florida Northern, CSX SIS AIRPORTS Gainesville Regional Airport Port of Jacksonville NON SIS STATE HIGHWAYS US 129, SR 49, SR 47 GENERAL AVIATION AUDDODTS Oak Tree Landing Airport



#### Top Imports

**AIRPORTS** 

| INBOUND FREIGHT                   | TRUCK TONNAGE |
|-----------------------------------|---------------|
| 1. Nonmetallic Minerals           | 179,864       |
| 2. Bulk Movement in Boxcars       | 107,199       |
| 3. Petroleum or Coal Products     | 52,479        |
| 4. Clay, Concrete, Glass or Stone | 51,746        |
| 5. Food or Kindred Products       | 45,796        |

Source: IHS Global Inc.'s Transearch, 2011

#### **Top Exports**

| OUTBOUND FREIGHT                  | TRUCK TONNAGE |
|-----------------------------------|---------------|
| 1. Food or Kindred Products       | 183,431       |
| 2. Farm Products                  | 114,283       |
| 3. Clay, Concrete, Glass or Stone | 59,631        |
| 4. Forest Products                | 32,801        |
| 5. Chemicals or Allied Products   | 12,192        |

Source: IHS Global Inc.'s Transearch, 2011

EXPORT



**Gilchrist County** 

# MPORTS

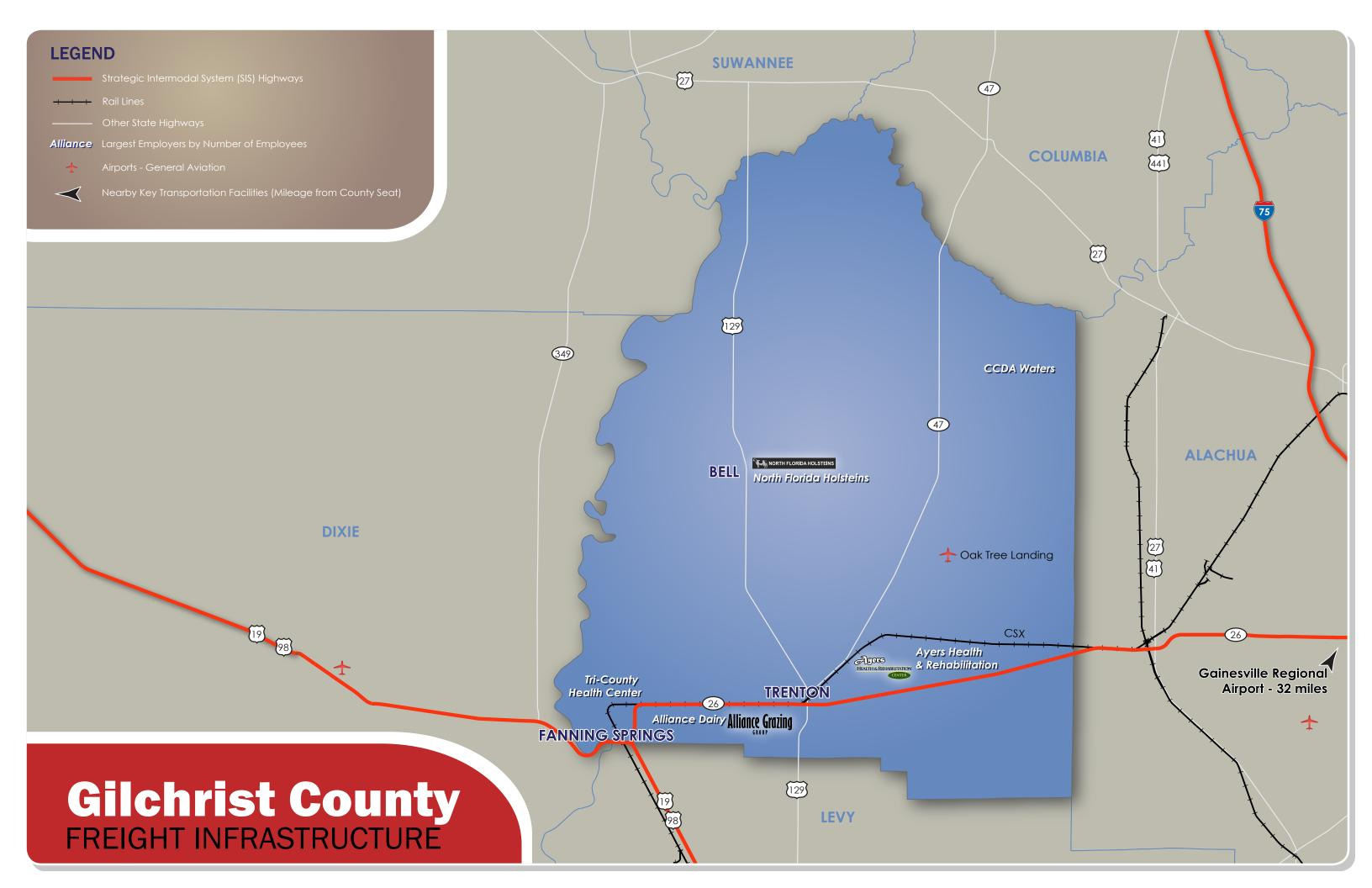
#### **Top Trading Partners**

| IMPORTS                 | TRUCK TONNAGE |
|-------------------------|---------------|
| Duval County, FL        | 56,573        |
| Hillsborough County, FL | 42,587        |
| Bay County, FL          | 34,592        |
| Pinellas County, FL     | 33,263        |
| Orange County, FL       | 32,029        |
|                         |               |

### **Top Trading Partners**

| EXPORTS               | TRUCK TONNAGE |
|-----------------------|---------------|
| Lafayette County, FL  | 21,681        |
| Duval County, FL      | 11,467        |
| Suwannee County, FL   | 7,251         |
| Miami-Dade County, FL | 5,501         |
| Columbia County, FL   | 5,338         |

Source: IHS Global Inc.'s Transearch, 2011



# **Florida**

## FREIGHT & LOGISTICS OVERVIEW

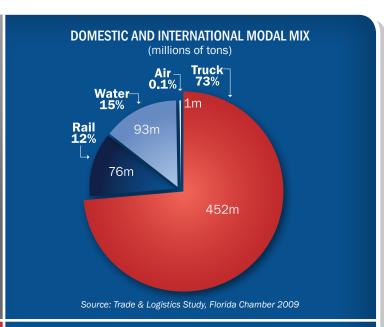
| POPULATION   | U.S. POPULATION RANK | AREA           | U.S. AREA RANK | POPULATION GROWTH RATE |
|--------------|----------------------|----------------|----------------|------------------------|
| 18.8 million | 4th                  | 53,625 sq. mi. | 22nd           | 17.6% (2000-2010)      |

Chamber of Commerce website: http://www.flchamber.org



- 2. Education and Health Services
- 3. Government Services
- 4. Professional and Business Services
- 5. Healthcare and Social Assistance
- 6. Leisure and Hospitality


Source: Department of Economic Opportunity-Current Employment Statistics (2012)



#### **Top Business Sector Initiatives** for Retention and Promotion

- 1. Clean Energy
- 2. Information Technology
- 3. Life Sciences
- 4. Aviation/ Aerospace
- 5. Homeland Security/ Defense
- 6. Financial/ Professional Services

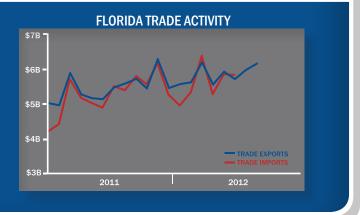
Source: Florida Chamber of Commerce



#### **Top International Trade Partners**

The state of Florida is a major international hub accounting for approximately \$149 billion in international trade activity in 2011.

| EXPORTS                               | IMPORTS              |
|---------------------------------------|----------------------|
| 1. Switzerland 😛                      | 1. China             |
| 2. Brazil                             | 2. Mexico            |
| 3. Venezuela                          | 3. Japan             |
| 4. Canada                             | 4. Canada            |
| 5. Colombia                           | 5. Colombia          |
| Source: Trade & Logistics Stu<br>2009 | udy, Florida Chamber |



Florida infrastructure moves 762 million tons of freight traffic annually. The state highway system sees 195,755 million annual vehicle miles of travel. Truck travel accounted for approximately 11% of vehicle miles traveled on the SIS in 2010.

Florida has over 2,700 miles of rail lines, which move over 98 million tons of freight annually.

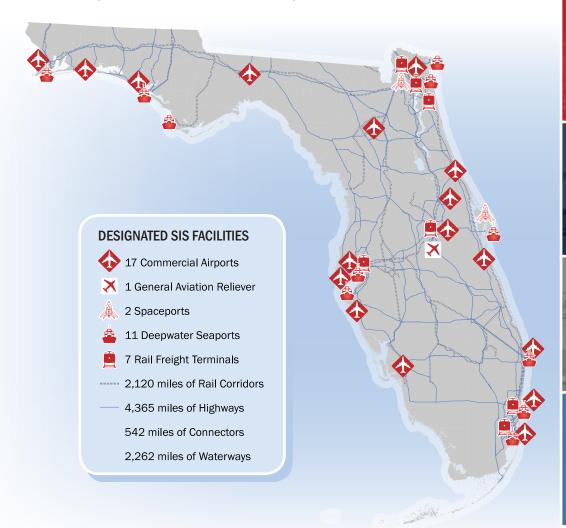
#### Florida's Strategic Intermodal System (SIS)

- Strategic Consists of statewide and regionally significant facilities and services
- **Intermodal** Contains all forms of transportation for moving both people and goods, including linkages for smooth and efficient transfers between modes and major facilities
- **System** Integrates individual facilities, services, forms of transportation (modes) and linkages into a single, integrated transportation network

#### The SIS was established to:

- Efficiently serve the mobility needs of Florida's citizens, businesses and visitors
- Help Florida become a worldwide economic leader, enhance economic prosperity and competitiveness, enrich quality of life and reflect responsible environmental stewardship





Florida has 784 aviation facilities, 129 public use, and 19 have commercial service.

The state boasts 2 spaceports and 5 active launch facilities.

Florida's 15 deepwater seaports moved 106.4 million tons of cargo and handled 2.8 million TEU's (20 foot equivalent container unit) in 2010.

Seven of the 15 seaports in Florida carried 12.7 million passengers, 12.1 million of which sailed on multi-day cruises in 2010.

100% of SIS waterborne freight in Florida is on a coastal or international shipping route.

16 Fortune 500 companies have their headquarters in Florida.



136 S. Bronough Street Tallahassee, Florida 32301



800 N. Magnolia Avenue, Suite 1100 Orlando, Florida 32803 (407) 956-5600



1580 Waldo Palmer Lane, Suite 1 Tallahassee, Florida 32308 (850) 921-1119



A message from Governor Scott on the future of Florida's Freight and Trade

#### **FDOT CONTACTS**

Ananth Prasad, P.E. Secretary of Transportation Phone (850) 414-5205 Ananth.Prasad@dot.state.fl.us

Juan Flores Administrator, Freight Logistics & Passenger Operations Phone (850) 414-5245 Juan.Flores@dot.state.fl.us

#### **Richard Biter**

Assistant Secretary for Intermodal Systems Development Phone (850) 414-5235 Richard.Biter@dot.state.fl.us

Greg Evans District 2, Secretary Phone (386) 961-7800 Greg.Evans@dot.state.fl.us



#### **Federal Legislative Contacts**

United States Senate Bill Nelson Phone (202) 224-5274

United States Senate Marco Rubio Phone (202) 224-3071

US House of Representatives District 3, Ted Yoho Phone (202) 225-5744

**State Legislative Contacts:** 

Florida Senate District 5, Charles S. "Charlie" Dean Phone (850) 487-5005

Florida House of Representatives District 21, Keith W. Perry Phone (850) 717-5021





In recognition of the significant role that freight mobility plays as an economic driver for the state, an Office of Freight, Logistics and Passenger Operations has been created at FDOT. This office has been tasked with meeting the requirements of legislation in Florida House Bill 599, as well as meeting national freight guidance offered in H.R. 4348, the Moving Ahead for Progress in the 21st Century Act (MAP-21).

HB599 requires FDOT to lead the development of a plan to "enhance the integration and connectivity of the transportation system across and between transportation modes throughout the state." For this reason, Florida is already on schedule to meet MAP-21 guidelines and has become a leader in freight issues through its ongoing work in developing a Freight Mobility and Trade Plan. For more information, please see www.freightmovesflorida.com.