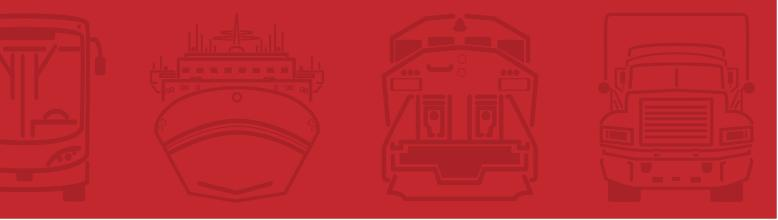
BREVARD COUNTY FREIGHT & LOGISTICS OVERVIEW

FLORIDA DEPARTMENT OF TRANSPORTATION













FDOT MISSION:

THE DEPARTMENT WILL PROVIDE A SAFE TRANSPORTATION SYSTEM THAT ENSURES
THE MOBILITY OF PEOPLE AND GOODS, ENHANCES ECONOMIC PROSPERITY AND
PRESERVES THE QUALITY OF OUR ENVIRONMENT AND COMMUNITIES.







Brevard County

FREIGHT & LOGISTICS OVERVIEW

COUNTY SEAT	LARGEST CITY	AREA	POPULATION	POPULATION GROWTH RATE
Titusville, FL	Palm Bay, FL	1,556 square miles	543,376	29.9% (2000-2010)

Primary Economic Development Contact: http://www.brevardcounty.us/

- Known as Florida's Space Coast, Brevard County is the birthplace of space exploration and has grown to be the home
 of several rapidly expanding industries. Our economy features cutting edge communications, electronics, aerospace,
 advanced security, and emerging technologies.
- Florida's Space Coast boasts 48 engineers per 1,000 workers; more than any other Florida metro area, or even any of the 25 most populated metros in the country. They also have the most concentrated high-tech economy in the state of Florida and the 16th most concentrated in the nation.



Top 5 Growing Industries

INDUSTRY	NET JOB CREATION
1. Retail Trade	1,804
2. Transportation and Warehousing	1,026
3. Accommodation and Food Services	872
4. Finance and Insurance	757
5. Professional, Scientific and Technical Services	751

Source: Florida Department of Economic Opportunity. Labor Market Statistics Center. LEHD State of Florida County Reports-Quarterly Workforce Indicators 2010-2011



Largest Industry Sectors by Employment

INDUSTRY SECTORS	% OF WORKFORCE
1. Trade, Transportation, and Utilities	17.6%
2. Education and Health Services	16.7%
3. Professional and Business Services	16.2%

Source: Enterprise Florida



Major Private Sector Employers

EMPLOYER	BUSINESS LINE	NUMBER OF EMPLOYEES
1. Harris Corporation	Communications Equipment Manufacturing	6,700
2. Health First, Inc.	Integrated Healthcare Delivery Systems	6,420
3. United Space Alliance	NASA Space Flight Operations Contractor	5,890
4. Wuesthoff Health System	Integrated Healthcare Delivery Systems	2,430
5. Northrop Grumman Corporation	Aviation Manufacturing	1,640

Source: Enterprise Florida

Key Transportation and Freight Facilities			
STRATEGIC INTERMODAL SYSTEM (SIS) HIGHWAYS		I-95, SR 528	
SIS RAILROADS	Florida East Coast Railway		
SIS AIRPORTS	1	Melbourne International Airport	
SEAPORTS		Port Canaveral	
NON SIS STATE HIGHWAYS	FL	US 1, SR 520, US 192, SR AIA, SR 50	
GENERAL AVIATION AIRPORTS	1	Space Coast Regional Airport, Merritt Island Airport, Valkaria Airport, Arthur Dunn Airpark	
SPACEPORTS		Cape Canaveral Spaceport	



Top Imports

INBOUND FREIGHT	TRUCK TONNAGE
1. Petroleum or Coal Products	1,586,829
2. Bulk Movement in Boxcars	1,312,187
3. Clay, Concrete, Glass or Stone	591,208
4. Food or Kindred Products	567,375
5. Nonmetallic Minerals	358,757

Source: IHS Global Inc.'s Transearch, 2011

Top Exports

OUTBOUND FREIGHT	TRUCK TONNAGE
1. Petroleum or Coal Products	1,302,453
2. Bulk Movement in Boxcars	957,285
3. Nonmetallic Minerals	563,732
4. Clay, Concrete, Glass or Stone	331,058
5. Waste or Scrap Materials	258,566

Source: IHS Global Inc.'s Transearch, 2011

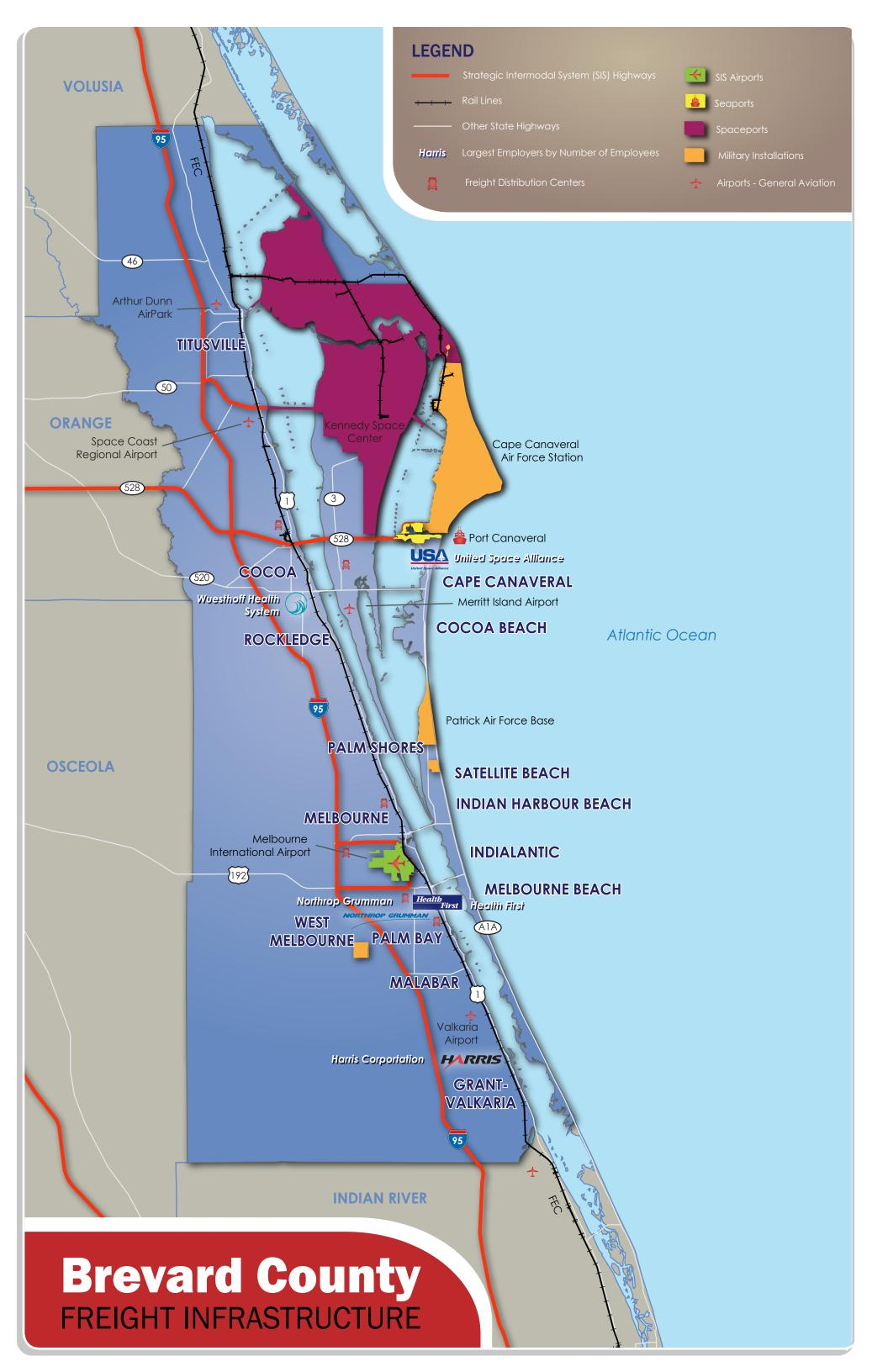


Top Trading Partners

IMPORTS	TRUCK TONNAGE
Miami-Dade County, FL	750,855
Orange County, FL	577,219
Polk County, FL	272,924
Broward County, FL	226,358
Palm Beach County, FL	199,558

Top Trading Partners

EXPORTS	TRUCK TONNAGE
Orange County, FL	1,614,989
Miami-Dade County, FL	456,724
Palm Beach County, FL	229,454
Broward County, FL	198,958
Polk County, FL	170,125



Florida

FREIGHT & LOGISTICS OVERVIEW

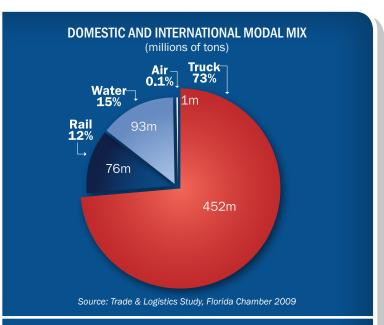
POPULATION	U.S. POPULATION RANK	AREA	U.S. AREA RANK	POPULATION GROWTH RATE
18.8 million	4th	53,625 sq. mi.	22nd	17.6% (2000-2010)

Chamber of Commerce website: http://www.flchamber.org



- 2. Education and Health Services
- 3. Government Services
- 4. Professional and Business Services
- 5. Healthcare and Social Assistance
- 6. Leisure and Hospitality


Source: Department of Economic Opportunity-Current Employment Statistics (2012)



Top Business Sector Initiatives for Retention and Promotion

- 1. Clean Energy
- 2. Information Technology
- 3. Life Sciences
- 4. Aviation/ Aerospace
- 5. Homeland Security/ Defense
- 6. Financial/ Professional Services

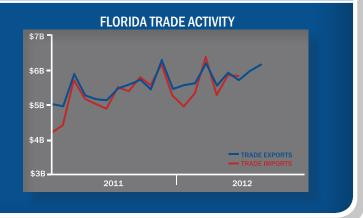
Source: Florida Chamber of Commerce



Top International Trade Partners

The state of Florida is a major international hub accounting for approximately \$149 billion in international trade activity in 2011.

EXPORTS	IMPORTS	
1. Switzerland 🙌	1. China	
2. Brazil	2. Mexico	
3. Venezuela	3. Japan	
4. Canada	4. Canada	
5. Colombia	5. Colombia	
Source: Trade & Logistics Study, Florida Chamber		



Florida infrastructure moves 762 million tons of freight traffic annually. The state highway system sees 195,755 million annual vehicle miles of travel.

Truck travel accounted for approximately 11% of vehicle miles traveled on the SIS in 2010.

Florida has over 2,700 miles of rail lines, which move over 98 million tons of freight annually.

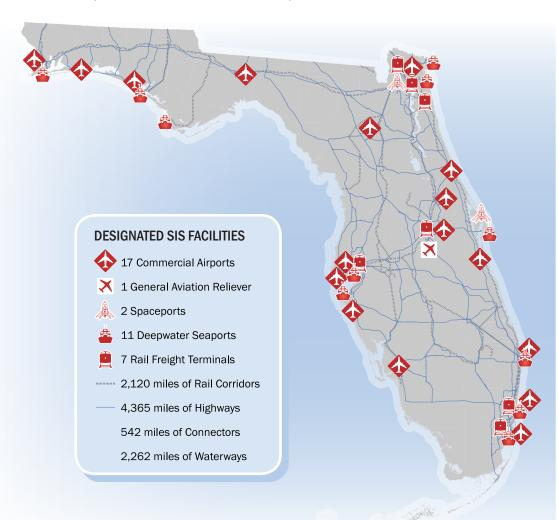
Florida's Strategic Intermodal System (SIS)

- Strategic Consists of statewide and regionally significant facilities and services
- **Intermodal** Contains all forms of transportation for moving both people and goods, including linkages for smooth and efficient transfers between modes and major facilities
- **System** Integrates individual facilities, services, forms of transportation (modes) and linkages into a single, integrated transportation network

The SIS was established to:

- Efficiently serve the mobility needs of Florida's citizens, businesses and visitors
- Help Florida become a worldwide economic leader, enhance economic prosperity and competitiveness, enrich quality of life and reflect responsible environmental stewardship





Florida has 784 aviation facilities, 129 public use, and 19 have commercial service.

The state boasts 2 spaceports and 5 active launch facilities.

Florida's 15 deepwater seaports moved 106.4 million tons of cargo and handled 2.8 million TEU's (20 foot equivalent container unit) in 2010.

Seven of the 15 seaports in Florida carried 12.7 million passengers, 12.1 million of which sailed on multi-day cruises in 2010.

100% of SIS waterborne freight in Florida is on a coastal or international shipping route.

16 Fortune 500 companies have their headquarters in Florida.



136 S. Bronough Street Tallahassee, Florida 32301



800 N. Magnolia Avenue, Suite 1100 Orlando, Florida 32803 (407) 956-5600



1580 Waldo Palmer Lane, Suite 1 Tallahassee, Florida 32308 (850) 921-1119



A message from Governor Scott on the future of Florida's Freight and Trade

FDOT CONTACTS

Ananth Prasad, P.E. Secretary of Transportation Phone (850) 414-5205 Ananth.Prasad@dot.state.fl.us

Juan Flores
Administrator, Freight Logistics &
Passenger Operations
Phone (850) 414-5245
Juan.Flores@dot.state.fl.us

Richard Biter

Assistant Secretary for Intermodal Systems Development Phone (850) 414-5235 Richard.Biter@dot.state.fl.us

Noranne Downs, P.E. District 5, Secretary Phone (386) 943-5474 Noranne.Downs@dot.state.fl.us



Federal Legislative Contacts

United States Senate Bill Nelson Phone (202) 224-5274

United States Senate Marco Rubio Phone (202) 224-3041

US House of Representatives District 8, Bill Posey Phone (202) 225-3671 **State Legislative Contacts:**

Florida Senate District 13, Andy Gardiner Phone (850) 487-5013

Florida Senate District 16, Thad Altman Phone (850) 487-5016

Florida House of Representatives District 50, Tom Goodson Phone (850) 717-5050

Florida House of Representatives District 51, Steve Crisafulli Phone (850) 717-5051

Florida House of Representatives District 52, Ritch Workman Phone (850) 717-5052

Florida House of Representatives District 53, John Tobia Phone (850) 717-5053





In recognition of the significant role that freight mobility plays as an economic driver for the state, an Office of Freight, Logistics and Passenger Operations has been created at FDOT. This office has been tasked with meeting the requirements of legislation in Florida House Bill 599, as well as meeting national freight guidance offered in H.R. 4348, the Moving Ahead for Progress in the 21st Century Act (MAP-21).

HB599 requires FDOT to lead the development of a plan to "enhance the integration and connectivity of the transportation system across and between transportation modes throughout the state." For this reason, Florida is already on schedule to meet MAP-21 guidelines and has become a leader in freight issues through its ongoing work in developing a Freight Mobility and Trade Plan. For more information, please see www.freightmovesflorida.com.