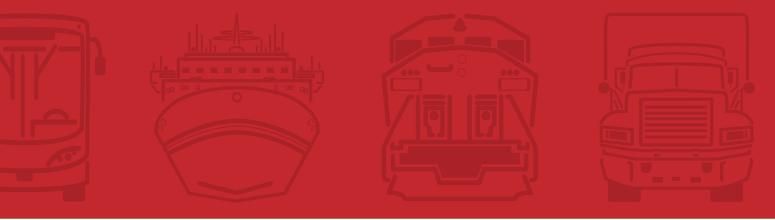
ALACHUA COUNTY FREIGHT & LOGISTICS OVERVIEW

FLORIDA DEPARTMENT OF TRANSPORTATION













FDOT MISSION:

THE DEPARTMENT WILL PROVIDE A SAFE TRANSPORTATION SYSTEM THAT ENSURES
THE MOBILITY OF PEOPLE AND GOODS, ENHANCES ECONOMIC PROSPERITY AND
PRESERVES THE QUALITY OF OUR ENVIRONMENT AND COMMUNITIES.







Alachua County

FREIGHT & LOGISTICS OVERVIEW

COUNTY SEAT	LARGEST CITY	AREA	POPULATION	POPULATION GROWTH RATE
Gainesville, FL	Gainesville, FL	969 square miles	247,336	13.5% (2000-2010)

Primary Economic Development Contact: http://www.alachua.com/

- Alachua County is home to unique state parks such as Paynes Prairie, San Felasco Hammock Preserve, and Devil's Millhopper. They offer sanctuary to wildlife, preserve historical treasures, and are an economic generator for outdoor enthusiasts to enjoy the area.
- Gainesville is the cultural and entertainment hub of North Central Florida, largely due to the location of the University of Florida.
- The world's most popular sports drink, Gatorade, is one of hundreds of commercial patents resulting from University of Florida research. The university ranks 10th in the number of U.S. patents issued in 2011.



Top 5 Growing Industries

INDUSTRY	NET JOB CREATION
1. Accommodation and Food Services	624
2. Health Care and Social Assistance	498
3. Administrative, Support, Waste Management and Remediation Services	341
4. Finance and Insurance	333
5. Real Estate, Rental and Leasing	122

Source: Florida Department of Economic Opportunity. Labor Market Statistics Center. LEHD State of Florida County Reports-Quarterly Workforce Indicators 2010-2011



Largest Industry Sectors by Employment

INDUSTRY SECTORS	% OF WORKFORCE
1. Education and Health Services	21.0%
2. Trade, Transportation, and Utilities	15.4%
3. Leisure and Hospitality	11.1%

Source: Enterprise Florida



Major Private Sector Employers

EMPLOYER	BUSINESS LINE	NUMBER OF EMPLOYEES
1. Shands Hospital	Healthcare	12,558
2. Publix	Grocery	2,056
3. North Florida Regional Medical Center	Healthcare	1,700
4. Nationwide Insurance	Insurance	1,300
5. Wal-Mart Distribution Center	Distribution	736

Source: Enterprise Florida

Key Transportation and Freight Facilities STRATEGIC INTERMODAL SYSTEM (SIS) HIGHWAYS I-75, US 301, SR 26, SR 20 CSX SIS AIRPORTS Gainesville Regional Airport SEAPORTS Jacksonville Port Authority NON SIS STATE HIGHWAYS US 441, US 27, SR 24, SR 121

Flying Ten Airport



Top Imports

GENERAL AVIATION

AIRPORTS

INBOUND FREIGHT	TRUCK TONNAGE
1. Bulk Movement in Boxcars	673,851
2. Nonmetallic Minerals	647,256
3. Food or Kindred Products	356,148
4. Clay, Concrete, Glass or Stone	304,185
5. Petroleum or Coal Products	167,540

Source: IHS Global Inc.'s Transearch, 2011

Top Exports

OUTBOUND FREIGHT	TRUCK TONNAGE
1. Clay, Concrete, Glass or Stone	745,390
2. Nonmetallic Minerals	733,712
3. Bulk Movement in Boxcars	724,130
4. Lumber or Wood Products	187,736
5. Waste or Scrap Materials	123,189

Source: IHS Global Inc.'s Transearch, 2011



Alachua County

MPORTS

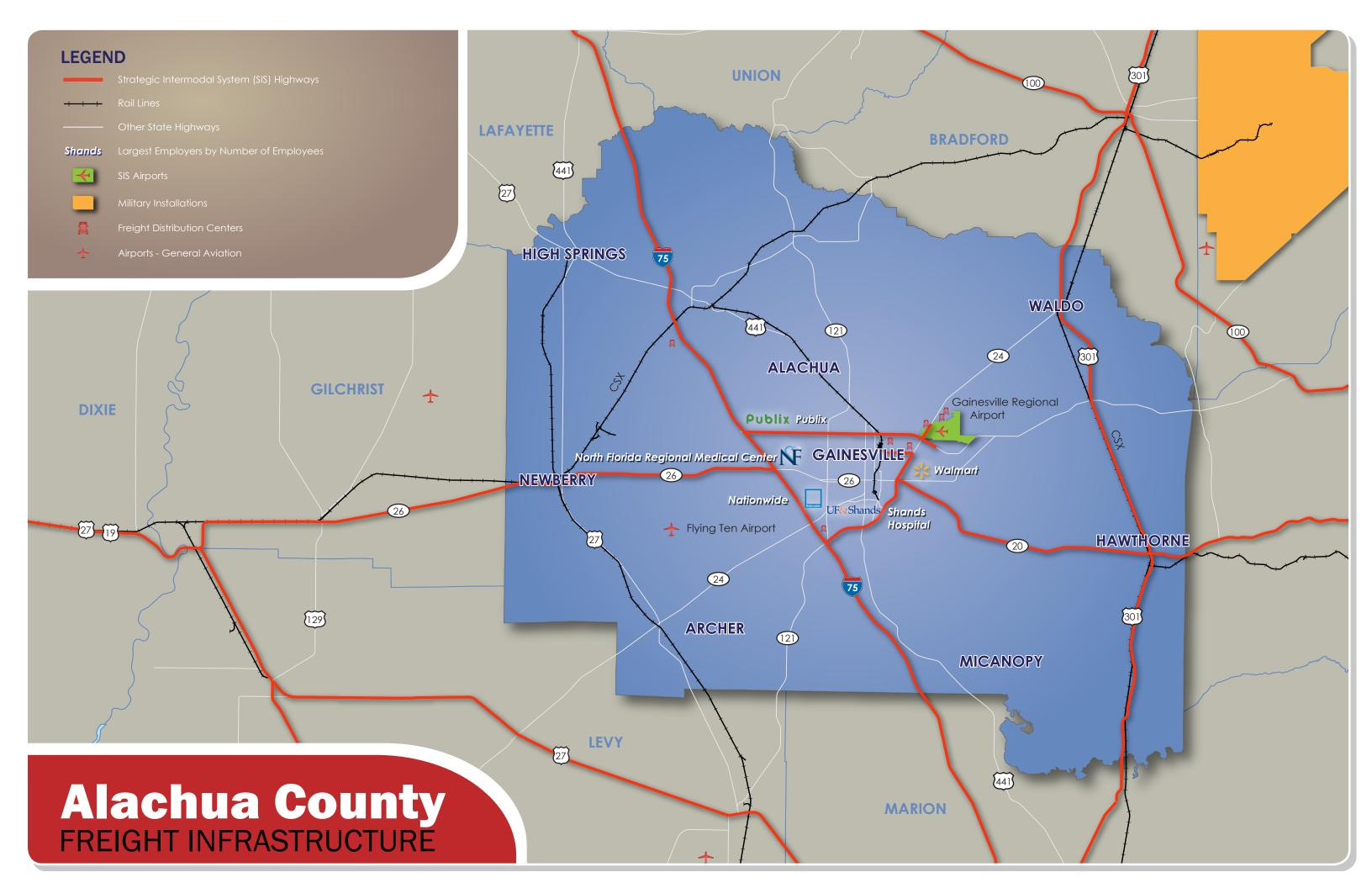
Top Trading Partners

IMPORTS	TRUCK TONNAGE
Columbia County, FL	468,038
Duval County, FL	312,292
Miami-Dade County, FL	186,800
Marion County, FL	121,512
Hillsborough County, FL	80,902

Top Trading Partners

EXPORTS	TRUCK TONNAGE
Marion County, FL	514,789
Duval County, FL	347,269
Putnam County, FL	218,863
Orange County, FL	110,314
Miami-Dade County, FL	86,890

Source: IHS Global Inc.'s Transearch, 2011



Florida

FREIGHT & LOGISTICS OVERVIEW

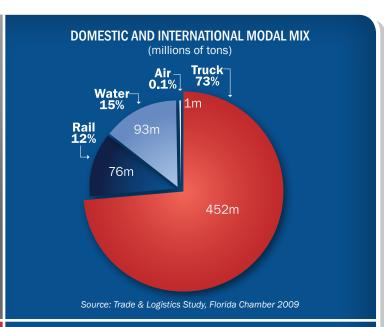
POPULATION	U.S. POPULATION RANK	AREA	U.S. AREA RANK	POPULATION GROWTH RATE
18.8 million	4th	53,625 sq. mi.	22nd	17.6% (2000-2010)

Chamber of Commerce website: http://www.flchamber.org



- 2. Education and Health Services
- 3. Government Services
- 4. Professional and Business Services
- 5. Healthcare and Social Assistance
- 6. Leisure and Hospitality


Source: Department of Economic Opportunity-Current Employment Statistics (2012)



Top Business Sector Initiatives for Retention and Promotion

- 1. Clean Energy
- 2. Information Technology
- 3. Life Sciences
- 4. Aviation/ Aerospace
- 5. Homeland Security/ Defense
- 6. Financial/ Professional Services

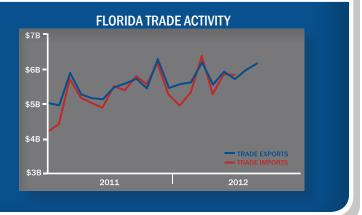
Source: Florida Chamber of Commerce



Top International Trade Partners

The state of Florida is a major international hub accounting for approximately \$149 billion in international trade activity in 2011.

EXPORTS	IMPORTS
1. Switzerland 😛	1. China
2. Brazil	2. Mexico
3. Venezuela	3. Japan
4. Canada	4. Canada
5. Colombia	5. Colombia
Source: Trade & Logistics Stu 2009	udy, Florida Chamber



Florida infrastructure moves 762 million tons of freight traffic annually. The state highway system sees 195,755 million annual vehicle miles of travel. Truck travel accounted for approximately 11% of vehicle miles traveled on the SIS in 2010.

Florida has over 2,700 miles of rail lines, which move over 98 million tons of freight annually.

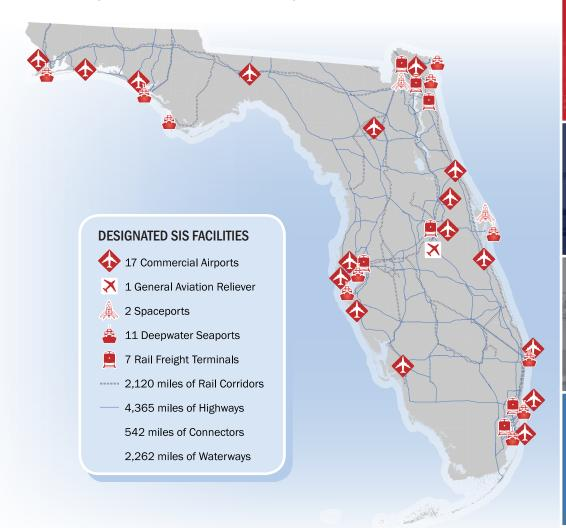
Florida's Strategic Intermodal System (SIS)

- Strategic Consists of statewide and regionally significant facilities and services
- **Intermodal** Contains all forms of transportation for moving both people and goods, including linkages for smooth and efficient transfers between modes and major facilities
- **System** Integrates individual facilities, services, forms of transportation (modes) and linkages into a single, integrated transportation network

The SIS was established to:

- Efficiently serve the mobility needs of Florida's citizens, businesses and visitors
- Help Florida become a worldwide economic leader, enhance economic prosperity and competitiveness, enrich quality of life and reflect responsible environmental stewardship





Florida has 784 aviation facilities, 129 public use, and 19 have commercial service.

The state boasts 2 spaceports and 5 active launch facilities.

Florida's 15 deepwater seaports moved 106.4 million tons of cargo and handled 2.8 million TEU's (20 foot equivalent container unit) in 2010.

Seven of the 15 seaports in Florida carried 12.7 million passengers, 12.1 million of which sailed on multi-day cruises in 2010.

100% of SIS waterborne freight in Florida is on a coastal or international shipping route.

16 Fortune 500 companies have their headquarters in Florida.



136 S. Bronough Street Tallahassee, Florida 32301



800 N. Magnolia Avenue, Suite 1100 Orlando, Florida 32803 (407) 956-5600



1580 Waldo Palmer Lane, Suite 1 Tallahassee, Florida 32308 (850) 921-1119



A message from Governor Scott on the future of Florida's Freight and Trade

FDOT CONTACTS

Ananth Prasad, P.E. Secretary of Transportation Phone (850) 414-5205 Ananth.Prasad@dot.state.fl.us

Juan Flores Administrator, Freight Logistics & Passenger Operations Phone (850) 414-5245 Juan.Flores@dot.state.fl.us

Richard Biter

Assistant Secretary for Intermodal Systems Development Phone (850) 414-5235 Richard.Biter@dot.state.fl.us

Greg Evans District 2, Secretary Phone (386) 961-7800 Greg.Evans@dot.state.fl.us



Federal Legislative Contacts

United States Senate Bill Nelson Phone (202) 224-5274

United States Senate Marco Rubio Phone (202) 224-3071

US House of Representatives District 3, Ted Yoho Phone (202) 225-5744

US House of Representatives District 5, Corrine Brown Phone (202) 225-0123 **State Legislative Contacts:**

Florida Senate District 7, Rob Bradley Phone (850) 487-5007

Florida House of Representatives District 10, Elizabeth W. Porter Phone (850) 717-5010

Florida House of Representatives District 20, Clovis Watson Phone (850) 717-5020

Florida House of Representatives District 21, Keith W. Perry Phone (850) 717-5021





In recognition of the significant role that freight mobility plays as an economic driver for the state, an Office of Freight, Logistics and Passenger Operations has been created at FDOT. This office has been tasked with meeting the requirements of legislation in Florida House Bill 599, as well as meeting national freight guidance offered in H.R. 4348, the Moving Ahead for Progress in the 21st Century Act (MAP-21).

HB599 requires FDOT to lead the development of a plan to "enhance the integration and connectivity of the transportation system across and between transportation modes throughout the state." For this reason, Florida is already on schedule to meet MAP-21 guidelines and has become a leader in freight issues through its ongoing work in developing a Freight Mobility and Trade Plan. For more information, please see www.freightmovesflorida.com.