

136 S. Bronough Street Tallahassee, Florida 32301



800 N. Magnolia Avenue, Suite 1100 Orlando, Florida 32803 (407) 956-5600



1580 Waldo Palmer Lane, Suite 1 Tallahassee, Florida 32308 (850) 921-1119



A message from Governor Scott on the future of Florida's Freight and Trade

# SANTA ROSA COUNTY FREIGHT & LOGISTICS OVERVIEW

### FLORIDA DEPARTMENT OF TRANSPORTATION

#### **FDOT CONTACTS**

Ananth Prasad, P.E. Secretary of Transportation Phone (850) 414-5205 Ananth.Prasad@dot.state.fl.us

Juan Flores
Administrator, Freight Logistics &
Passenger Operations
Phone (850) 414-5245
Juan.Flores@dot.state.fl.us

#### **Richard Biter**

Assistant Secretary for Intermodal Systems Development Phone (850) 414-5235 Richard.Biter@dot.state.fl.us

Tommy Barfield District 3, Secretary Phone (850) 415-9200 Tommy.Barfield@dot.state.fl.us











#### **Federal Legislative Contacts**

United States Senate Bill Nelson Phone (202) 224-5274

United States Senate Marco Rubio Phone (202) 224-3071

US House of Representatives District 1, Jeff Miller Phone (202) 225-4136

**State Legislative Contacts:** 

Florida Senate District 2, Don Gaetz Phone (850) 487-5002

Florida House of Representatives District 2, Clay Ford Phone (850) 717-5002

Florida House of Representatives District 3, Doug Broxson Phone (850) 717-5003














#### **FDOT MISSION:**

THE DEPARTMENT WILL PROVIDE A SAFE TRANSPORTATION SYSTEM THAT ENSURES THE MOBILITY OF PEOPLE AND GOODS, ENHANCES ECONOMIC PROSPERITY AND PRESERVES THE QUALITY OF OUR ENVIRONMENT AND COMMUNITIES.



In recognition of the significant role that freight mobility plays as an economic driver for the state, an Office of Freight, Logistics and Passenger Operations has been created at FDOT. This office has been tasked with meeting the requirements of legislation in Florida House Bill 599, as well as meeting national freight guidance offered in H.R. 4348, the Moving Ahead for Progress in the 21st Century Act (MAP-21).

HB599 requires FDOT to lead the development of a plan to "enhance the integration and connectivity of the transportation system across and between transportation modes throughout the state." For this reason, Florida is already on schedule to meet MAP-21 guidelines and has become a leader in freight issues through its ongoing work in developing a Freight Mobility and Trade Plan. For more information, please see www.freightmovesflorida.com.







January 2013

# **Santa Rosa County**

## FREIGHT & LOGISTICS OVERVIEW

| COUNTY SEAT | LARGEST CITY | AREA              | POPULATION | POPULATION GROWTH RATE |
|-------------|--------------|-------------------|------------|------------------------|
| Milton, FL  | Milton, FL   | 1155 square miles | 151,372    | 28.6% (2000-2010)      |

Primary Economic Development Contact: http://www.teamsantarosa.com

- The City of Milton is roughly five square miles, and has a population of over 7,000 residents.
- Santa Rosa County is host to many festivals throughout the year including a Youth Arts Festival; The Scottish Festival; Indian Days; The Riverwalk Fine Arts Festival; Antique and Craft Shows; July 4th Riverfest; Pace Patriot Days.
- The Gulf Islands National Seashore between Navarre Beach and Pensacola Beach offers nature lovers eight miles of federally protected, undeveloped shoreline—the longest continuous stretch of protected beaches in Northwest Florida.



| INDUSTRY  | NET JOE<br>CREATION |
|---|---------------------|
| 1. Retail Trade                                     | 489                 |
| 2. Health Care and Social Assistance                | 448                 |
| 3. Educational Services                             | 377                 |
| 4. Professional, Scientific, and Technical Services | 339                 |
| 5. Finance and Insurance                            | 141                 |

Source: Florida Department of Economic Opportunity. Labor Market Statistics Center. LEHD State of Florida Coun. Reports-Ouarterly Workforce Indicators 2010-2011



## **Largest Industry Sectors by Employment**

| INDUSTRY SECTORS                        | % OF WORKFORCE |
|---|----------------|
| 1. Trade, Transportation, and Utilities | 21.2%          |
| 2. Leisure and Hospitality              | 14.1%          |
| 3. Education and Health Services        | 12.9%          |

Source: Enterprise Florida



#### **Major Private Sector Employers**

|                              | • •   |   |
|------------------------------|---|---|
| EMPLOYER                     | BUSINESS LINE   | NUMBER OF<br>EMPLOYEES  |
| 1. Wal-Mart                  | Department Store  | 1,200   |
| 2. Baptist Health Care       | Hospital  | 600   |
| 3. Clearwire                 | Technical Service Centers                                   | 500   |
| 4. Mediacom                  | Internet & Cable Service Provider                           | 400   |
| 5. Santa Rosa Medical Center | Hospital-General & Surgical                                 | 400   |
|                              | 1. Wal-Mart 2. Baptist Health Care 3. Clearwire 4. Mediacom | 1. Wal-Mart Department Store 2. Baptist Health Care Hospital 3. Clearwire Technical Service Centers 4. Mediacom Internet & Cable Service Provider |

Source: Enterprise Florida

Florida infrastructure moves 762 million tons of freight traffic annually. The state highway system sees 195,755 million annual vehicle miles of travel.

Truck travel accounted for approximately 11% of vehicle miles traveled on the SIS in 2010.

Florida has over 2,700 miles of rail lines, which move over 98 million tons of freight annually.

Florida has 784 aviation

facilities, 129 public

use, and 19 have

commercial service.

The state boasts 2 spaceports and 5 active

launch facilities.

#### Florida's Strategic Intermodal System (SIS)

- Strategic Consists of statewide and regionally significant facilities and services
- **Intermodal** Contains all forms of transportation for moving both people and goods, including linkages for smooth and efficient transfers between modes and major facilities
- **System** Integrates individual facilities, services, forms of transportation (modes) and linkages into a single, integrated transportation network

#### The SIS was established to:

- Efficiently serve the mobility needs of Florida's citizens, businesses and visitors
- Help Florida become a worldwide economic leader, enhance economic prosperity and competitiveness, enrich quality of life and reflect responsible environmental stewardship



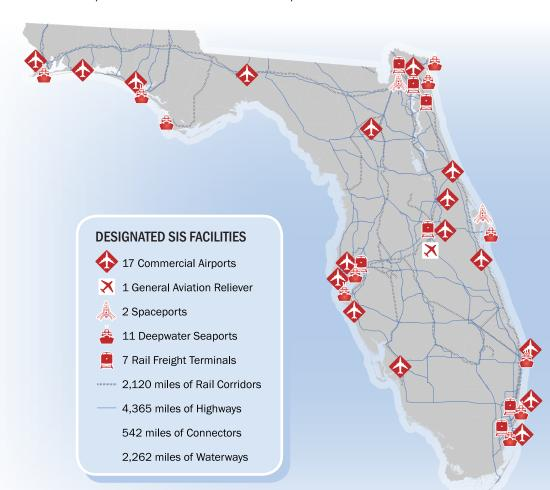
Strategic Intermodal Syste

Florida's 15 deepwater seaports moved 106.4 million tons of cargo and handled 2.8 million TEU's (20 foot equivalent container unit) in 2010.

Seven of the 15 seaports in Florida carried 12.7 million passengers, 12.1 million of which sailed on multi-day cruises in 2010.

100% of SIS waterborne freight in Florida is on a coastal or international shipping route.

16 Fortune 500 companies have their headquarters in Florida.



## **Florida**

## FREIGHT & LOGISTICS OVERVIEW

| POPULATION   | POPULATION RANK | AREA           | AREA RANK | POPULATION GROWTH RATE |
|--------------|-----------------|----------------|-----------|------------------------|
| 18.8 million | 4th             | 53,625 sq. mi. | 22nd      | 17.6% (2000-2010)      |

Chamber of Commerce website: http://www.flchamber.org



- 2. Education and Health Services
- 3. Government Services
- 4. Professional and Business Services
- **5. Healthcare and Social Assistance**
- 6. Leisure and Hospitality

#### **Top Business Sector Initiatives** for Retention and Promotion

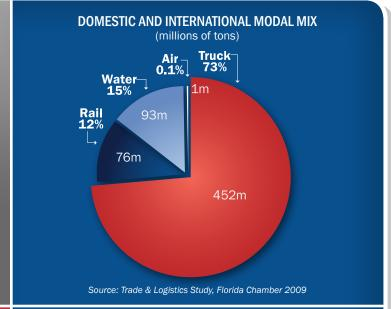
- 1. Clean Energy
- 2. Information Technology
- 3. Life Sciences
- 4. Aviation/ Aerospace
- 5. Homeland Security/ Defense
- 6. Financial/ Professional Services

Source: Florida Chamber of Commerce

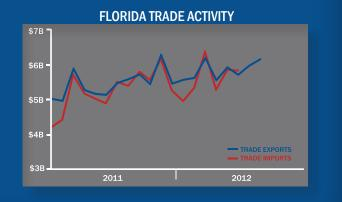
## **Top International Trade Partners**

The state of Florida is a maio international hub accounting for ap proximately \$149 billion in international trade activi in 2011.

|    | district fracts              |                     |
|----|------------------------------|---------------------|
|    | <b>EXPORTS</b>               | IMPORTS             |
|    | 1. Switzerland 😛             | 1. China            |
|    | 2. Brazil                    | 2. Mexico           |
| 1  | 3. Venezuela                 | 3. Japan            |
|    | 4. Canada                    | 4. Canada           |
| tv | 5. Colombia                  | 5. Colombia         |
| 7  | Source: Trade & Logistics St | udy Florida Chambor |







| Key Transportation and Freight Facilities     |                           |  |  |  |
|---|---------------------------|--|--|--|
| STRATEGIC INTERMODAL<br>SYSTEM (SIS) HIGHWAYS |                           | I-10, SR 87                                    |  |  |
| SIS RAILROADS                                 |                           | CSX  |  |  |
| SIS AIRPORTS                                  | 1                         | Pensacola Gulf Coast Regional                  |  |  |
| SEAPORTS                                      | EAPORTS Port of Pensacola |  |  |  |
| NON SIS STATE HIGHWAYS                        | FL                        | US 98, US 90, SR 89                            |  |  |
| GENERAL AVIATION<br>AIRPORTS                  | 1                         | Ft. Walton Beach Airport, Peter Prince Airport |  |  |
|   |                           |  | The state of the s |  |

| lop imports                       |               |  |  |
|-----------------------------------|---------------|--|--|
| INBOUND FREIGHT                   | TRUCK TONNAGE |  |  |
| 1. Nonmetallic Minerals           | 454,009       |  |  |
| 2. Bulk Movement in Boxcars       | 313,876       |  |  |
| 3. Clay, Concrete, Glass or Stone | 120,773       |  |  |
| 4. Food or Kindred Products       | 71,442        |  |  |
| 5. Petroleum or Coal Products     | 69,293        |  |  |
|                                   |               |  |  |

| Top Exports                                |               |  |  |  |
|--|---------------|--|--|--|
| OUTBOUND FREIGHT                           | TRUCK TONNAGE |  |  |  |
| 1. Clay, Concrete, Glass or Stone          | 186,747       |  |  |  |
| 2. Lumber or Wood Products                 | 172,765       |  |  |  |
| 3. Farm Products                           | 43,112        |  |  |  |
| 4. Waste or Scrap Materials                | 20,903        |  |  |  |
| 5. Bulk Movement in Boxcars                | 10,031        |  |  |  |
| Source: IHS Global Inc.'s Transearch, 2011 |               |  |  |  |



| Top Trading Partners                       |               |  |  |
|--|---------------|--|--|
| IMPORTS                                    | TRUCK TONNAGE |  |  |
| Escambia County, FL                        | 270,555       |  |  |
| Escambia County, AL                        | 187,405       |  |  |
| Miami-Dade County, FL                      | 111,775       |  |  |
| Mobile County, AL                          | 70,020        |  |  |
| Bay County, FL                             | 26,828        |  |  |
| Source: IHS Global Inc.'s Transearch, 2011 |               |  |  |

**Top Trading Partners EXPORTS** TRUCK TONNAGE Mobile County, AL 119,741 Escambia County, FL 43,585 Monroe County, AL 33.948 Baldwin County, AL 28,627 Escambia County, AL 18,031

