

136 S. Bronough Street Tallahassee, Florida 32301



800 N. Magnolia Avenue, Suite 1100 Orlando, Florida 32803 (407) 956-5600



1580 Waldo Palmer Lane, Suite 1 Tallahassee, Florida 32308 (850) 921-1119



A message from Governor Scott on the future of Florida's Freight and Trade

HENDRY COUNTY FREIGHT & LOGISTICS OVERVIEW

FLORIDA DEPARTMENT OF TRANSPORTATION

FDOT CONTACTS

Ananth Prasad, P.E. Secretary of Transportation Phone (850) 414-5205 Ananth.Prasad@dot.state.fl.us

Juan Flores
Administrator, Freight Logistics &
Passenger Operations
Phone (850) 414-5245
Juan.Flores@dot.state.fl.us

Richard Biter

Assistant Secretary for Intermodal Systems Development Phone (850) 414-5235 Richard.Biter@dot.state.fl.us

Bill Hattaway District 1, Secretary Phone (863) 519-2201 Billy.Hattaway@dot.state.fl.us









Federal Legislative Contacts

United States Senate Bill Nelson Phone (202) 224-5274

United States Senate Marco Rubio Phone (202) 224-3071

US House of Representatives District 20, Alcee Hastings Phone (202) 225-1313

US House of Representatives District 25, Mario Diaz-Balart Phone (202) 225-4211

State Legislative Contacts:

Florida Senate District 39, Dwight Bullard Phone (850) 487-5039

Florida House of Representatives District 80, Matt Hudson Phone (850) 717-5080














FDOT MISSION:

THE DEPARTMENT WILL PROVIDE A SAFE TRANSPORTATION SYSTEM THAT ENSURES THE MOBILITY OF PEOPLE AND GOODS, ENHANCES ECONOMIC PROSPERITY AND PRESERVES THE QUALITY OF OUR ENVIRONMENT AND COMMUNITIES.



In recognition of the significant role that freight mobility plays as an economic driver for the state, an Office of Freight, Logistics and Passenger Operations has been created at FDOT. This office has been tasked with meeting the requirements of legislation in Florida House Bill 599, as well as meeting national freight guidance offered in H.R. 4348, the Moving Ahead for Progress in the 21st Century Act (MAP-21).

HB599 requires FDOT to lead the development of a plan to "enhance the integration and connectivity of the transportation system across and between transportation modes throughout the state." For this reason, Florida is already on schedule to meet MAP-21 guidelines and has become a leader in freight issues through its ongoing work in developing a Freight Mobility and Trade Plan. For more information, please see www.freightmovesflorida.com.







January 2013

Hendry County FREIGHT & LOGISTICS OVERVIEW

COUNTY SEAT	LARGEST CITY	AREA	POPULATION	POPULATION GROWTH RATE
Clewiston, FL	Clewiston, FL	1190 square miles	34,862	8.1% (2000-2010)

Primary Economic Development Contact: http://www.hendryedc.com

- From fish to fowl, and farms of many types, the county founded by Captain Francis Hendry in 1923 is fast becoming the place to retreat into a more undeveloped habitat.
- 72.5% of the land is used for agricultural purposes. The top crops are citrus, sugar cane, and vegetables.
- The county is nestled between the south shores of Lake Okeechobee and the northern sawgrass marshes of the Everglades.



Top 5 Growing Industries

INDUSTRY	NET JOB CREATION
1. Educational Services	793
2. Agriculture, Forestry, Fishing, and Hunting	359
Administrative, Support, Waste Management and Remediation Services	255
4. Professional, Scientific, and Technical Services	483
5. Leisure and Hospitality	149

Source: Florida Department of Economic Opportunity. Labor Market Statistics Center. LEHD State of Florida County Reports-Quarterly Workforce Indicators 2010-2011



Largest Industry Sectors by Employment

INDUSTRY SECTORS	% OF WORKFORCE
1. Trade, Transportation, and Utilities	15.0%
2. Public Administration	11.6%
3. Natural Resources and Mining	7.0%

Source: Enterprise Florida



Major Private Sector Employers

EMPLOYER	BUSINESS LINE	NUMBER OF EMPLOYEES
1. US Sugar Corp	Sugar & Citrus	1,800
2. Southern Gardens	Citrus	261
3. A Duda & Sons	Truck/Citrus/Farms	250
4. Hendry County Hospital Authority	Healthcare	140
5. Alico, Inc.	Citrus/Cattle	128

Source: Enterprise Florida

Florida infrastructure moves 762 million tons of freight traffic annually. The state highway system sees 195,755 million annual vehicle miles of travel.

Truck travel accounted for approximately 11% of vehicle miles traveled on the SIS in 2010.

Florida has over 2,700 miles of rail lines, which move over 98 million tons of freight annually.

Florida has 784 aviation facilities, 129 public

use, and 19 have

commercial service.

The state boasts 2 spaceports and 5 active

launch facilities.

Florida's Strategic Intermodal System (SIS)

- Strategic Consists of statewide and regionally significant facilities and services
- **Intermodal** Contains all forms of transportation for moving both people and goods, including linkages for smooth and efficient transfers between modes and major facilities
- **System** Integrates individual facilities, services, forms of transportation (modes) and linkages into a single, integrated transportation network

The SIS was established to:

- Efficiently serve the mobility needs of Florida's citizens, businesses and visitors
- Help Florida become a worldwide economic leader, enhance economic prosperity and competitiveness, enrich quality of life and reflect responsible environmental stewardship



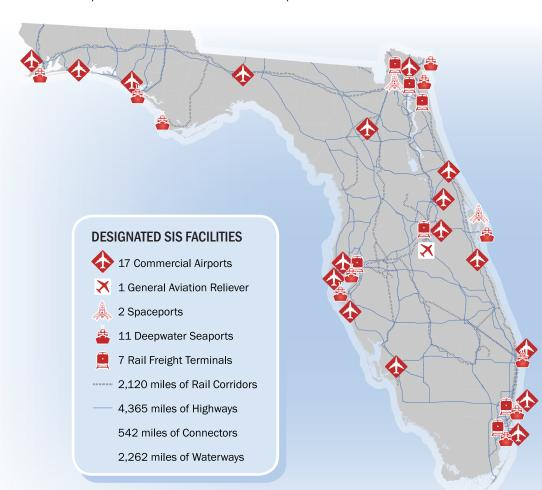
Strategic Intermodal System

Florida's 15 deepwater seaports moved 106.4 million tons of cargo and handled 2.8 million TEU's (20 foot equivalent container unit) in 2010.

Seven of the 15 seaports in Florida carried 12.7 million passengers, 12.1 million of which sailed on multi-day cruises in 2010.

100% of SIS waterborne freight in Florida is on a coastal or international shipping route.

16 Fortune 500 companies have their headquarters in Florida.



Florida

FREIGHT & LOGISTICS OVERVIEW

POPULATION	POPULATION RANK	AREA	AREA RANK	POPULATION GROWTH RATE
18.8 million	4th	53,625 sq. mi.	22nd	17.6% (2000-2010)

Chamber of Commerce website: http://www.flchamber.org



- 1. Trade, Transportation, and Utilities
- 2. Education and Health Services
- 3. Government Services
- 4. Professional and Business Services
- **5. Healthcare and Social Assistance**
- 6. Leisure and Hospitality

Source: Department of Economic Opportunity-Current Employment Statistics (2012)

Top Business Sector Initiatives for Retention and Promotion

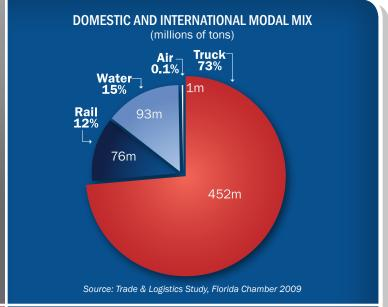
- 1. Clean Energy
- 2. Information Technology
- 3. Life Sciences
- 4. Aviation/ Aerospace
- **5. Homeland Security/ Defense**
- 6. Financial/ Professional Services


Source: Florida Chamber of Commerce

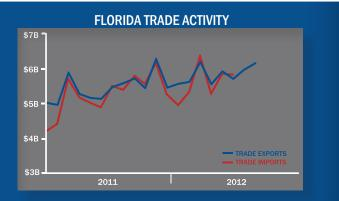
Top International Trade Partners

The state of Florida is a major international hub accounting for approximately \$149 billion in international trade activity in 2011.

f	EXPORTS	IMPORTS
major	1. Switzerland 😛	1. China
al hub	2. Brazil	2. Mexico
for ap-	3. Venezuela	3. Japan
/ \$149 terna-	4. Canada	4. Canada
activity	5. Colombia	5. Colombia
,	Courses Treads & Lagistics Ct.	ush Clavida Obasahau







Key Transportation and Freight Facilities STRATEGIC INTERMODAL SYSTEM (SIS) HIGHWAYS SR 82, SR 80, SR 29 SIS RAILROADS South Central Florida Express SIS AIRPORTS Southwest Florida International Airport SEAPORTS Port of Palm Beach NON SIS STATE HIGHWAYS GENERAL AVIATION AIRPORTS Airglades, La Belle Municipal Airport

Top Imports				
INBOUND FREIGHT	TRUCK TONNAGE			
1. Farm Products	1,275,438			
2. Food or Kindred Products	178,556			
3. Bulk Movement in Boxcars	130,897			
4. Chemicals or Allied Products	34,043			
5. Clay, Concrete, Glass or Stone	30,793			
Source: IHS Global Inc.'s Transearch, 2011				

Top Exports			
OUTBOUND FREIGHT	TRUCK TONNAGE		
1. Farm Products	2,896,314		
2. Nonmetallic Minerals	553,967		
3. Food or Kindred Products	108,037		
4. Clay, Concrete, Glass or Stone	78,021		
5. Waste or Scrap Materials	13,777		
0 1110 Olehelles is Transcoule 00111			



Top Trading Larticis	
IMPORTS	TRUCK TONNAGE
Palm Beach County, FL	1,276,530
Miami-Dade County, FL	64,858
Hillsborough County, FL	31,646
Chatham County, GA	23,132
Broward County, FL	22,420
Source: IHS Clobal Inc 'a Transportable 2011	

Top flading raithers		
EXPORTS	TRUCK TONNAGE	
Hillsborough County, FL	1,285,755	
Palm Beach County, FL	288,111	
Broward County, FL	262,451	
Pinellas County, FL	148,012	
Manatee County, FL	110,874	
Source: IHS Global Inc.'s Transearch, 2011		

