

136 S. Bronough Street Tallahassee, Florida 32301



800 N. Magnolia Avenue, Suite 1100 Orlando, Florida 32803 (407) 956-5600



1580 Waldo Palmer Lane, Suite 1 Tallahassee, Florida 32308 (850) 921-1119



A message from Governor Scott on the future of Florida's Freight and Trade

# **GULF COUNTY** FREIGHT & LOGISTICS OVERVIEW

## FLORIDA DEPARTMENT OF TRANSPORTATION

### **FDOT CONTACTS**

**Ananth Prasad. P.E.** Secretary of Transportation Phone (850) 414-5205 Ananth.Prasad@dot.state.fl.us

Administrator, Freight Logistics & Passenger Operations Phone (850) 414-5245 Juan.Flores@dot.state.fl.us

### **Richard Biter**

**Assistant Secretary for Intermodal** Systems Development Phone (850) 414-5235 Richard.Biter@dot.state.fl.us

### **Tommy Barfield**

District 3, Secretary Phone (850) 415-9200 Tommy.Barfield@dot.state.fl.us











### **Federal Legislative Contacts**

**United States Senate** Bill Nelson Phone (202) 224-5274

### **United States Senate**

Marco Rubio Phone (202) 224-3071

## US House of Representatives District 2, Steve Southerland Phone (202) 225-5235

**State Legislative Contacts:** 

Florida Senate District 3, Bill Montford Phone (850) 487-5003

Florida House of Representatives District 7, Halsey Beshears Phone (850) 717-5007











### **FDOT MISSION:**

THE DEPARTMENT WILL PROVIDE A SAFE TRANSPORTATION SYSTEM THAT ENSURES THE MOBILITY OF PEOPLE AND GOODS, ENHANCES ECONOMIC PROSPERITY AND PRESERVES THE QUALITY OF OUR ENVIRONMENT AND COMMUNITIES.



In recognition of the significant role that freight In recognition of the significant role that freight mobility plays as an economic driver for the state, an Office of Freight, Logistics and Passenger Operations has been created at FDOT. This office has been tasked with meeting the requirements of legislation in Florida House Bill 599, as well as meeting national freight guidance offered in H.R. 4348, the Moving Ahead for Progress in the 21st Century Act (MAP-21) Century Act (MAP-21).

HB599 requires FDOT to lead the development of HB599 requires FDOT to lead the development of a plan to "enhance the integration and connectivity of the transportation system across and between transportation modes throughout the state." For this reason, Florida is already on schedule to meet MAP-21 guidelines and has become a leader in freight issues through its ongoing work in developing a Freight Mobility and Trade Plan. For more information, please see www.freightmovesflorida.com.







**January 2013** 

# **Gulf County**

## FREIGHT & LOGISTICS OVERVIEW

COUNTY SEAT	LARGEST CITY	AREA	POPULATION	POPULATION GROWTH RATE
Port St. Joe, FL	Port St. Joe, FL	756 square miles	15, 863	8.9% (2000-2010)

Primary Economic Development Contact: http://www.gulfchamber.org/economic-development.cfm

- Cape San Blas has been ranked America's #1 beach.
- Business districts can be found in both of Gulf County's two largest cities, Wewahitchka and Port St. Joe. Rail as well as access to a deep water port is also available.
- The city of Port St. Joe was the location of Florida's first constitutional convention in 1838.



### **Top 5 Growing Industries**

INDUSTRY	NET JOB CREATION
1. Retail Trade	58
2. Accommodation and Food Services	38
3. Health Care and Social Assistance	38
4. Real Estate, Rentals, and Leasing	15
5. Wholesale Trade	11

Source: Florida Department of Economic Opportunity. Labor Market Statistics Center. LEHD State of Florida County Reports-Quarterly Workforce Indicators 2010-2011



## **Largest Industry Sectors by Employment**

INDUSTRY SECTORS	% OF WORKFORCE
1. Trade, Transportation, and Utilities	23.8%
2. Education and Health Services	5.9%
3. Financial Activities	5.6%

Source: Enterprise Florid

Source: Enterprise Florida



## **Major Private Sector Employers**

EMPLOYER	BUSINESS LINE	NUMBER OF EMPLOYEES
1. GAC Contractors	Construction	207
Bay St. Joseph Care & rehabilitation Center	Assisted Living Rehabilitation Center	150
3. Duren's Piggly Wiggly	Grocer	85
4. Fairpoint Communications	Telecommunications	58
5. Raffield Fisheries	Seafood	55

Florida infrastructure moves 762 million tons of freight traffic annually. The state highway system sees 195,755 million annual vehicle miles of travel.

Truck travel accounted for approximately 11% of vehicle miles traveled on the SIS in 2010.

Florida has over 2,700 miles of rail lines, which move over 98 million tons of freight annually.

Florida has 784 aviation

facilities, 129 public

use, and 19 have

commercial service.

The state boasts 2 spaceports and 5 active

launch facilities.

### Florida's Strategic Intermodal System (SIS)

- Strategic Consists of statewide and regionally significant facilities and services
- **Intermodal** Contains all forms of transportation for moving both people and goods, including linkages for smooth and efficient transfers between modes and major facilities
- **System** Integrates individual facilities, services, forms of transportation (modes) and linkages into a single, integrated transportation network

### The SIS was established to:

- Efficiently serve the mobility needs of Florida's citizens, businesses and visitors
- Help Florida become a worldwide economic leader, enhance economic prosperity and competitiveness, enrich quality of life and reflect responsible environmental stewardship



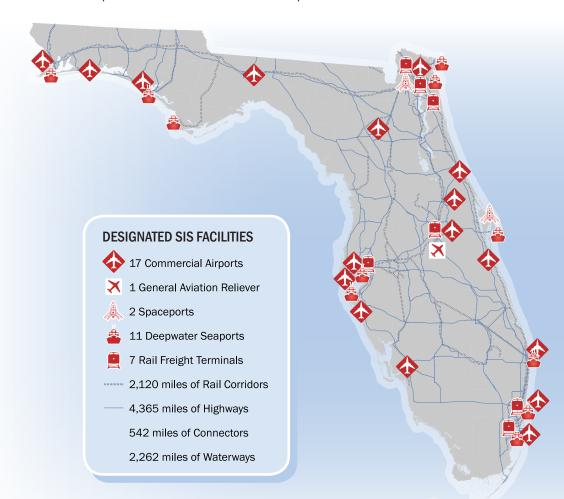
Strategic Intermodal Syster

Florida's 15 deepwater seaports moved 106.4 million tons of cargo and handled 2.8 million TEU's (20 foot equivalent container unit) in 2010.

Seven of the 15 seaports in Florida carried 12.7 million passengers, 12.1 million of which sailed on multi-day cruises in 2010.

100% of SIS waterborne freight in Florida is on a coastal or international shipping route.

16 Fortune 500 companies have their headquarters in Florida.



# **Florida**

## FREIGHT & LOGISTICS OVERVIEW

POPULATION	POPULATION RANK	AREA	AREA RANK	POPULATION GROWTH RATE
18.8 million	4th	53,625 sq. mi.	22nd	17.6% (2000-2010)

Chamber of Commerce website: http://www.flchamber.org



- 2. Education and Health Services
- 3. Government Services
- 4. Professional and Business Services
- **5. Healthcare and Social Assistance**
- 6. Leisure and Hospitality

Source: Department of Economic Opportunity-Current Employment Statistics (2012)

# **Top Business Sector Initiatives for Retention and Promotion**

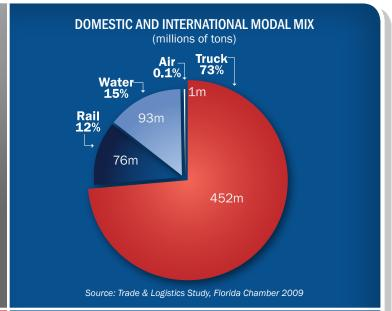
- 1. Clean Energy
- 2. Information Technology
- 3. Life Sciences
- 4. Aviation/ Aerospace
- 5. Homeland Security/ Defense
- 6. Financial/ Professional Services


Source: Florida Chamber of Commerce

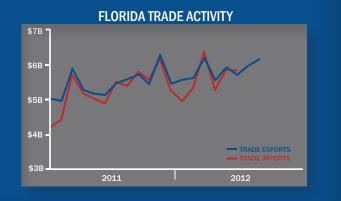
## **Top International Trade Partners**

The state of Florida is a major international hub accounting for approximately \$149 billion in international trade activity in 2011.

	<b>EXPORTS</b>	IMPORTS
or	1. Switzerland 😛	1. China
b	2. Brazil	2. Mexico
p-	3. Venezuela	3. Japan
9	4. Canada	4. Canada
ı- vitv	5. Colombia	5. Colombia
,	Source: Trade & Logistics St	udy, Florida Chamber







Key Transportation and Freight Facilities				
STRATEGIC INTERMODAL SYSTEM (SIS) HIGHWAYS				
SIS RAILROADS		Apalachicola Northern		
SIS AIRPORTS	1	Northwest Florida - Beaches International Airport		
SEAPORTS		Port of Port St. Joe		
NON SIS STATE HIGHWAYS	FL	US 98, SR 22, SR 30, SR 71		
GENERAL AVIATION AIRPORTS	+	Costin Airport		

Top Imports			
TRUCK TONNAGE			
47,137			
39,837			
11,569			
7,357			
7,295			

Top Exports				
TRUCK TONNAGE				
372,552				
37,841				
8,886				
5,140				
4,182				



**EXPORTS** 

Early Co

Liberty (

Grady C

Top Trading Partners		
IMPORTS	TRUCK TONNAGE	
Liberty County, FL	36,141	
Bay County, FL	17,948	
Miami-Dade County, FL	16,319	
Gadsden County, FL	4,474	
Leon County, FL	3,852	
Courses IIIC Clobal Ing 's Transcourt 2011		

rop trading Partners		
	TRUCK TONNAGE	
unty, GA	37,474	
County, FL	28,424	
ounty, GA	23,479	
n County, FL	21,794	

19,454

Source: IHS Global Inc.'s Transearch, 2011

Jackson County, FL

